

Date	Project	

Notes

3.0 VARIABLE WHITE SERIES 2 RIBBONLYTE

Our Variable White Series 2 RibbonLyte allows you to adjust for brightness and warmth like never before. Now with 140 LEDs per meter, our improved RibbonLyte provides better color mixing, reduced diode visibility and a wider range of color temperatures for tuning your lighting design. Available in three wattages and with a 50 mm cut length, you can use Variable White Series 2 RibbonLyte with a 2-channel dimmer to create bright, clear, colder light or the warmest, softest tones.

- Single-row, dual-chip layout means 140 LEDs per meter (42 LEDs per foot!)
- Available in three (3) wattages (1W/ft, 3W/ft, 6W/ft)
- 50 mm cut length adds amazing flexibility to your design
- Color temperature range of 2000K to 6500K and 90+ CRI
- 2-channel dimming! One channel controls brightness and one controls temperature



Commercial Hospitality Residential Entertainment Museums Retail Healthcare Public Spaces



RoHS

20

65

^{IP} 68








5-Day QuickShip program applies to IP20 option only

ORDERING GUIDE

Category	CRI	Ribbon Type & IP Rating	Wattage + Color
RB	0		3.0VW
RB - Ribbonlyte	O - Color Changing	VWS220 - VW Series 2 IP20	3.0VW - 3.0 Variable White
		VWS265 - VW Series 2 IP65	
		VWS268 - VW Series 2 IP68	



Standard cable length if not specified:

- 1. 12 in. cable with bare wire (custom length up to 20 feet)
- ${\bf 2.}$ Standard 12 in. cable with IP67 connectors (custom length up to 10 feet)
- 3. Daisy chain with 3 in. cable between runs (custom length up to 36 in.)
- 4. 3 in. cable between IP67 connector and RibbonLyte (custom length up to 18 in.)
- 5. Standard 12 in. cable with bare wire (custom length up to 10 feet)

Note: IP67 connectors are used for both IP20 and IP65/IP68 RibbonLyte

AVAILABLE COLOR TEMPERATURES





SPECIFICATIONS / DIAGRAM / USAGE GUIDELINES

	3.0 VARIABLE WHITE SERIES 2 RIBBONLYTE			
Operating Voltage	24 V			
Power Consumption	3.0 W/ft (9.8 W/m)			
Current (mA) - 24V	125 mA/ft (410 mA/m)			
LED Pitch	42 LEDs/ft (140 LEDs/m)			
Protection Rating	IP20, IP65, IP68			
Dimming/Control	DMX / 0-10V with Dimming Module			
Operating Temperature	-40° F to 140° F (-40° C to 60° C)			
Color Temperatures	2000K - 6500K (IP20) 2000K - 6000K (IP65/IP68)			
MacAdam Ellipses (SDCM)	2-Step Binning			
Maximum Light Output	240 lm/ft (790 lm/m)			
Binning Tolerance	+/-100K			
LED Beam Angle	120°			
Lamp Life	43,000 hrs L70 @ 131° F (55° C)			
Cuttable Length	1.97 in. (50 mm)			
Lumens/Watt	72 - 90 lm/W (Warm - Cool LED)			
Constant Voltage	✓			
Cable Length	12 in (30.5 cm)			
Certifications	ETL Listed: UL 2108 Issued: 2004/02/27 Ed: 1 Rev: 2014/02/24 Low Voltage Lighting Systems CSA C22.2#9.0 Issued: 1996/06/01 Ed: 1 (R2011) General Requirements for Luminaries; with Gen. Inst. 1: 1997, Gen Inst. 2: 1998. ROHS compliant UL 2108 - Low Voltage Lighting Systems UL 8750 - Light Emitting Diode (LED) Equipment for Use in Lighting Products UL 1598 / CSA 250.0-08 - Luminaires			
24V DIMENSIONS Top View	Side View Dimensions			
	Width 0.31 in. (8 mm)			

24V DIMENSIONS	Top View	Side View	Dimensions
IP20	CUTTABLE EVERY: 1.97 in. (50 mm)		Width 0.31 in. (8 mm) Max Length* 32 ft 8 in. (10 m) Height 0.09 in. (2.3 mm)
IP65	CUTTABLE EVERY: 1.97 in. (50 mm)		Width 0.31 in. (8 mm) Max Length* 32 ft 8 in. (10 m) Height 0.125 in. (3.2 mm)
IP68	CUTTABLE EVERY: 1.97 in. (50 mm)		Width 0.44 in. (11.2 mm) Max Length* 32 ft 8 in. (10 m) Height 0.18 in. (4.5 mm)

VARIABLE WHITE DIMMING MODULE - COMPATIBLE WITH VWS2 3.0 RIBBONLYTE



1 dimming module required per 30 ft (9.1 m)

*Max length before additional power is introduced

Maximum run length for IP68 waterproof RibbonLyte is 10 m (32.8 ft). For single runs longer than 10m, RibbonLyte will be daisy chained.

USAGE GUIDELINES

- IP65 and IP68 RibbonLyte are not field cuttable. All custom cuts and connections for these models must be performed at the factory to ensure waterproofing standards are met. Any modification of this on the field or by end user will result in a voided warranty.
- When installing this product take into account the surface temperature of the material this product is mounted to. Many building surfaces which are exposed to direct sunlight exceed the 70° C / 158° F maximum that our product is rated for. High risk locations like this should be avoided.
- Our IP65 can be used in wet, outdoor locations around swimming pools and spa tubs, but our products are not intended to be submerged in pools and fountains and do not carry UL676 certification to do so.
- Please refer to our RibbonLyte Proper Use Guide in our Application Guide for more information. Available for download at www.GENLEDBrands.com/Acolyte.
- · Compatible with a wide variety of control products including the entire line of Lutron dimming systems.
- For use with **GEN**LED Acolyte[®] drivers, 0-10V dimming modules and interface controllers (DMXINF models).
- Use with non-**GEN**LED Acolyte® supplied Triac, MLV or ELV drivers is not supported or warrantied.
- Due to the nature of the product, RibbonLyte cuttable lengths are generally longer or shorter than the customer requested length. Unless specified, RibbonLyte is factory cut at the shorter cuttable point.
- We reserve the right to make changes to product lineup, specifications, design and finishes at any time without notice.

GENLED Acolyte[®] does not warrant or represent that the information is free from errors or omission. The information may change without notice and **GEN**LED Acolyte[®] is not in any way liable for the accuracy of any information printed and stored or in any way interpreted or used.



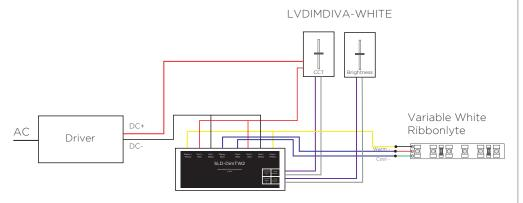
CHANNEL COMPATIBILITY / CHANNEL OPTIONS

CHANNEL	IP20 IP65	IP68	SURFACE MOUN	TED CHANNELS						
AC1	os	/	LENS OPTIONS:	C - Clear F - Fro	osted K - Black	M - Milky NP - Na	rrow Prismatic W	P - Wide Prismatic	RM - Round Milky	SM - Square Milky
AC2	/	/								
AC3	/	~								
AC4	/	✓								
AC5	/	~								
AC14	/							6. 40		
AP1	~	/	AC1	AC2	AC3	AC4	AC5	AC14	AP1	AS1
AR1	~		C, F, M	C, F, M	C, F, M	C, F, M	C, F, M	SM	C, K, M, SM	C, F, M
AR2	/	/							.	
AR3	/	/								
AR5	/		I land							
AR8	/						Ties of the same o		i i	
AR10	/		AS2	AS3	AS6	AS10	AS12	AS13	AS14	AS16
AR14	V		C, F, M	C, F, M	C, F, M	C, M	RM	RM, SM	SM	C, K, M
AR16	V	/	_							
AR20	*	./								
AR23	/									
		,				200		00	6 6	0
AR25 AR30	/	/	AS20G	AS23	AS28	AS30	AS53	AT4	AT5	AT11
	/	/	G G	C, K, M, SM	M, NP, WP	M, RM, SM	M, NP, WP	C, F, M	C, F, M	C, F, M
AR33	/		_						_	
AS1	/	,							17	
AS2	/	/	P						~ //	
AS3	/	/						6		
AS6	/	~	A14/10	A 14/10	A)A/14	A)A/7F	A14/70	A)A/7C	D1	P2
AS10	/		AW10 C, K, M	AW12 C, K, M, RM	AW14 C, K, M	AW35 C, F, M	AW38 M, RM, SM	AW38 C, F, M	B1 C, F, M	B2 RM
AS12	/	~	-, . ,		2,1,1	-, - ,		-, - ,	-,.,	
AS13	~									
AS14	~									
AS16	~	~				60				
AS20G	/							4.	@ @	
AS23	~	~	C22	GL2	ROUND	ROUND12	ROUND20	ST10	WH35	
AS28	/	/	C, F, M	C, F, M	C, F, M	C, K, M	C, K, M	C, F, M	C, F, M	
AS30	~	~								
AS53	/	/								
AT4	~	~	RECESSED CHAP	NNELS						
AT5	/	/	LENS OPTIONS:	C - Clear F - Fro	osted K - Black	M - Milky NP - Na	rrow Prismatic W	P - Wide Prismatic	RM - Round Milky	SM - Square Milky
AT11	~	~								
AW10	/						.		.	
AW12	/									
AW14	~	✓								
AW35	~	✓							8	
AW38	~	/	AR1	AR2	AR3	AR5	AR8	AR10	AR14	AR16
AW40	~		C, F, M	C, F, M	C, F, M	M	C, F, M	C, M	SM	C, K, M
B1	~							4		
B2	/									
C22	~	✓								
GL1	~	~							1	4.
GL2	✓	✓		450		45.	40-			
ROUND	~	~	AR20 C, K, M, SM	AR23 C, K, M	AR25 M, RM, SM	AR30 M, RM, SM	AR33 M, NP, WP	GL1 C, F, M	SC1 M	SC2 M
ROUND12	/		5, 14, 11, 511	O) 1 () 1 1	,	1 13 13 13 514	.,, WF	420	• •	
ROUND20	/	/					20	BH		
SC1	/	/					199	B		-
SC2	/	/	H				139	10		
SC3	V	•					Mark			
SC4	*	/	SC3	SC4	SC5	SC6	SC-CORNER1	SC-CORNER2	W31	
SC5	~	/	М	M, RM, SM	M, RM, SM	C, K, M, SM	М	М	C, F, M	
SC5 SC6		/								
200	/	~								
	/		DISCLAIMER							
SC-CORNER1										
SC-CORNER1 SC-CORNER2	~									
SC-CORNER1 SC-CORNER2 ST10	✓ ✓		When installing t			urface temperature				
SC-CORNER1 SC-CORNER2	~	/	When installing t	direct sunlight exce	eed the 70°C/158°	urface temperature F maximum that on pools and founta	our product is rate	ed for. High risk lo	cations like this sh	



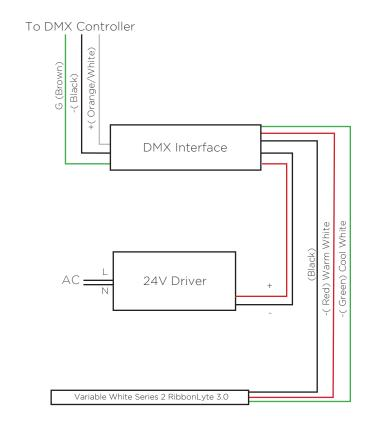
WIRING DIAGRAMS

2-CHANNEL DIMMING WIRING DIAGRAM



 * O-100% flicker-free performance not guaranteed when used with non-**GEN**LED Acolyte Drivers

DMX WIRING DIAGRAM - COMPATIBLE WITH ALL MODELS OF VARIABLE WHITE RIBBONLYTE



WIRE COLORS PER RIBBONLYTE COLOR

VARIABLE WHITE

Black Wire (+) Positive Red Wire (-) Warm Channel Green Wire (-) Cool Channel