

Date Project

Notes

NEON CONTOUR

It's like neon, but better! This bendable, waterproof silicone fixture uses a rounded lens that gives modern LEDs the classic glow of neon tubes. Available in Static White, Variable White and color changing RGB, the Neon Contour is designed to brave the elements in façade lighting and lettering.

- Side-bending flexible silicone creates vivid tubes of light
- RGB, Static White, Variable White at 3.0 W/ft (9.8 W/m)
- All cut lengths at 1.97 in. (50 mm)
- Molded end cap for smooth finish
- Waterproof and UV resistant
- · Salt water resistant
- Unique rounded design helps create signature styles

Applications:

Commercial Entertainment Healthcare Hospitality Museums Public Spaces Residential Retail / Signage





RoHS



IP67







ORDERING GUIDE

Category	Wattage & Color		Power Feed Direction
NLC			
NLC - Neon Contour	3.024 - 3.0 W/ft (9.8 W/m) 2400K	3.0RGB - 3.0 W/ft (9.8 W/m) Red, Green, Blue	E - End Feed
	3.027 - 3.0 W/ft (9.8 W/m) 2700K	3.0VW - 3.0 W/ft (9.8 W/m) Variable White (2400K-6000K)	B - Bottom Feed
	3.030 - 3.0 W/ft (9.8 W/m) 3000K		
	3.035 - 3.0 W/ft (9.8 W/m) 3500K		
	3.040 - 3.0 W/ft (9.8 W/m) 4000K		

Mounting

1. Aluminum Mounting Clip

Recommended for curved applications with 6 in. (150 mm) on center spacing Part #: NLCMOUNTCLIPV2

2. Neon Contour Mounting Channel

Recommended for all straight run applications Sold by the foot, up to 6 ft 6 in. / 2 m Part #: NLCCHV2

AVAILABLE COLORS AND COLOR TEMPERATURES





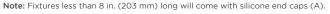
POWER FEED OPTIONS / SPECIFICATIONS / USAGE GUIDELINES

SPECIFICATIONS	NEON CONTOUR
Operating Voltage	24 VDC
Power Consumption	Static White, Variable White, RGB: 3.0 W/ft (9.8 W/m)
Protection Rating	IP67
Beam Angle	110°
Dimming	ELV / MLV / 0-10 Volt / DMX
Operating Temperature	-4 – 140 °F (-20 – 60 °C)
Color Temperatures / Colors	2400K, 2700K, 3000K, 3500K, 4000K, Variable White (2400K-6000K), RGB
Lamp Life	50,000 hours
Max Length	Static White: 42 ft 7.81 in. (13 m) Variable White, RGB: 16 ft 4.85 in. (5 m)
Cuttable Length	1.97 in. (50 mm) NOT FIELD CUTTABLE
Power Cable Length	Standard: 12 in. (304.8 mm) / Custom: up to 20 ft (6 m)
UV Resistant	UV tested in accordance with ISO 4892-3 with no visible change on the appearance of the sample
Minimum Bend Radius	3.94 in. (100 mm)
CRI (white)	90+ for all Color Temperatures
Lumens	3.0 Static White 4000K: 152 lm/ft (498.6 lm/m), 38 lm/W
	3.0 Variable White 150 lm/ft (492 lm/m), 34 lm/W
	3.0 RGB Red: 11 lm/ft (36.1 lm/m), 11 lm/W Green: 43 lm/ft (141 lm/m), 29 lm/W Blue: 9 lm/ft (29.5 lm/m), 5 lm/W All LEDs at 100%: 63 lm/ft (206.6 lm/m), 21 lm/W

MOLDED END CAPS (RGB models are with silicone end caps. See page 4 for details.)



Molded Power Feed End Cap





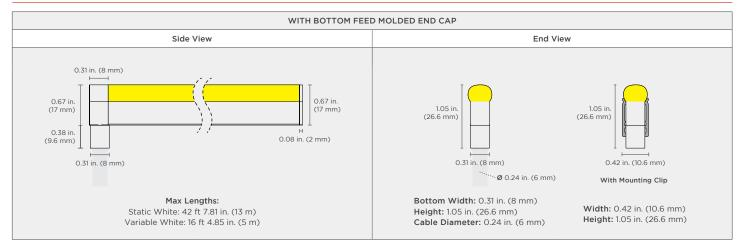
USAGE GUIDELINES

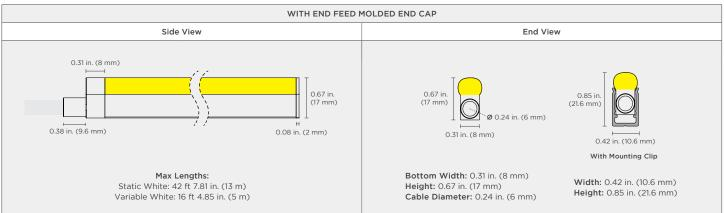
- Neon Contour cannot be cut in the field. All custom cuts and connections for these models must be performed at the factory to ensure waterproofing standards are met. Any modification of the waterproofing will result in a void warranty.
- When installing this product, consider the surface temperature of the material where it will be mounted. Many building surfaces which are exposed to direct sunlight exceed the 140 °F (60 °C) maximum for which this product is rated. High-risk locations like this should be avoided.
- This product can be used in wet, outdoor locations around swimming pools and spa tubs, but is not intended to be submerged in pools and fountains and does not carry UL 676 certification for submersion.
- Compatible with a wide variety of controls.
- For use with Acolyte drivers, Triac dimming modules, 0-10 V modules and DMX interfaces when applicable.
- Use with non-Acolyte Triac, MLV or ELV drivers is not supported or warrantied.
- Due to the cuttable points inside, this product's cuttable lengths are generally longer or shorter than the customer requested length. Unless specified, this product is factory cut at the shorter cuttable point.

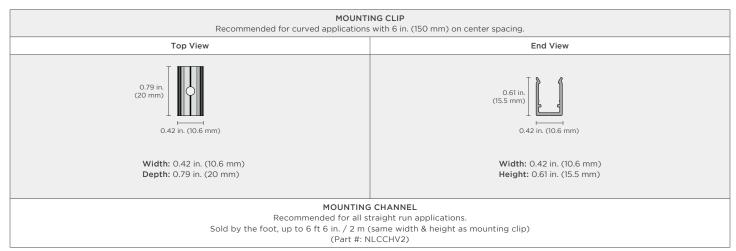
Acolyte does not warrant or represent that this information is free from errors or omission. We reserve the right to make changes to our product lineup, specifications, design and finishes at any time without notice. Acolyte is not in any way liable for the accuracy of any information printed and stored or in any way interpreted or used.

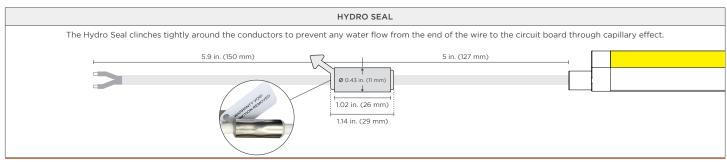


DIMENSIONS & DIAGRAMS - STATIC WHITE & VARIABLE WHITE MODELS WITH MOLDED END CAPS



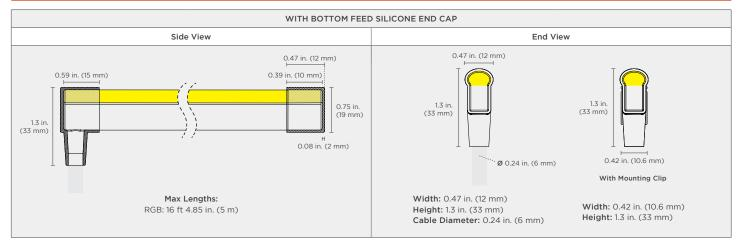


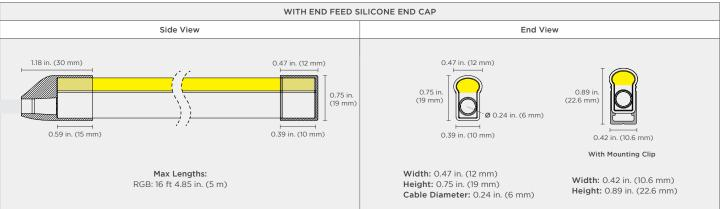


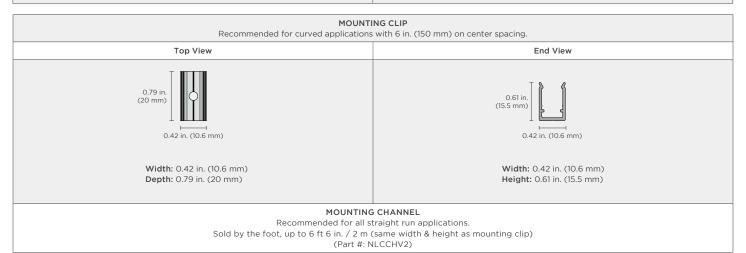




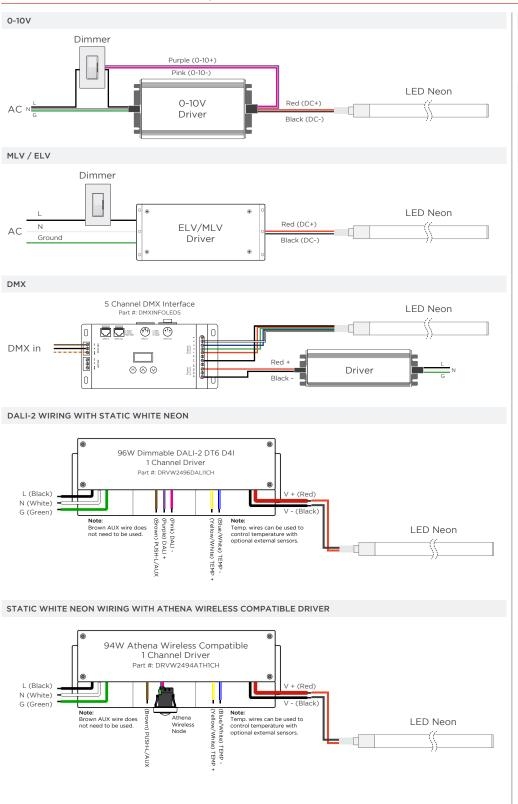
DIMENSIONS & DIAGRAMS - RGB MODELS WITH SILICONE END CAPS







WIRING DIAGRAMS - STATIC WHITE / RGB



WIRE COLORS PER RIBBONLYTE COLOR

STATIC WHITE

Red Wire (+) Positive Black Wire (-) Negative

RGB

Black Wire (+) Positive Red Wire (-) goes to Red Channel Green Wire (-) goes to Green Channel Blue Wire (-) goes to Blue Channel

WIRE COLORS PER RIBBONLYTE COLOR

Red Wire (-) goes to Warm White Channel White Wire (-) goes to Cool White Channel

VARIABLE WHITE

Black Wire (+) Positive

WIRING DIAGRAMS - VARIABLE WHITE

2-CHANNEL VARIABLE WHITE DIMMING 0-10V Dimmable 90W VW/WD Driver Variable White Neon DMX WIRING DIAGRAM - COMPATIBLE WITH ALL MODELS OF VARIABLE WHITE RIBBONLYTE Variable White Neon 5 Channel DMX Interface Part #: DMXINFOLED5 DMX in ∞ ⊗ ⊛ Driver 0 DALI-2 WIRING WITH VARIABLE WHITE NEON 96W Dimmable DALI-2 DT8 D4I 2 Channel Driver WW - (Yellow) CW - (White) Part #: DRVW2496DALI2CH V + (Black) L (Black) N (White) G (Green) Note: Temp. wires can be used to (Blue/White) TEMP n AUX wire does not need to be used. control temperature with optional external sensors.) TEMP Variable White Neon ATHENA WIRELESS COMPATIBLE DRIVER WIRING WITH VARIABLE WHITE NEON 94W Athena Wireless Compatible 2 Channel Driver Part #: DRVW2494ATH2CH WW - (Yellow) CW - (White) V + (Black) L (Black) N (White) Temp. wires can be used to control temperature with optional external sensors. Node Variable White Neon

REV.20MAR2025

GLOBAL HQ

320 Murray Hill Pkwy
East Rutherford, NJ 07073
U.S.

T: (+1) 212 629 6830 E: Sales-US@GENLEDBrands.com

EUROPEAN HQ

Hogeweyselaan 119 1382 JK Weesp Netherlands T: (+31) 346 235 000 E: SalesEurope@GENLEDBrands.com

T: (+971) 4 701 7901 om E: SalesMEINA@genledbrands.com

Dubai Airport Free Zone

PO Box 371378, #823, Building 4EA

MEINA HQ

Dubai, UAE

ASIA-PACIFIC HQ

Room 402, Building D Shenshi Tongchuang Science and Technology Park No. 16 Hongyin Road Xingqiang Community, Xinhu Street Guangming District, Shenzhen, China 518107 T: (+86) 755 8529 0710 E: Sales-Pacific@GENLEDBrands.com