

Date Project

Notes

STATIC COLOR SERIES 2 RIBBONLYTE 5.0

Illuminate in color. Our 5.0 Static Color Series 2 RibbonLyte offers 4 different hues. Back light your space with brilliant blue, or warm it up with an amber glow. This version of RibbonLyte maintains your chosen color 100% of the time. For color changing RibbonLyte, please see our RGBW/A RibbonLyte spec sheet.

- · Create a custom fixture with our channels
- · 4 colors: Red, Amber, Green, and Blue

Applications:

Commercial Entertainment Healthcare Hospitality Museums Residential Retail

Public Spaces





RoHS

IP20

IP65

IP68







ORDERING GUIDE

RB - RIBBONLYTE

Category

RB.

CRI

0

0 - Static Colors

Ribbon Type & IP Rating

SCS220 - Static Color Series 2 IP20

SCS265 - Static Color Series 2 IP65

SCS268 - Static Color Series 2 IP68

Wattage & Color

5.0R - 5.0 W/ft Red

5.0B - 5.0 W/ft Blue

5.0G - 5.0 W/ft Green **5.0A** - 5.0 W/ft Amber

CONNECTION OPTIONS

1. End Feed Bare Wire Connection (Default Option)

2. IP67 Connector Input



5. Bare Wire on Both Ends

3. Soldered Daisy Chain



4. Daisy Chain with IP67 Connectors



Standard cable length if not specified:

- 1. 12 in. cable with bare wire (custom length up to 20 feet)
- 2. Standard 12 in. cable with IP67 connectors (custom length up to 10 feet)
- 3. Daisy chain with 3 in. cable between runs (custom length up to 36 in.)
- **4.** 3 in. cable between IP67 connector and RibbonLyte (custom length up to 18 in.) **5.** Standard 12 in. cable with bare wire (custom length up to 10 feet)
- Note: IP67 connectors are used for both IP20 and IP65/IP68 RibbonLyte

AVAILABLE COLORS



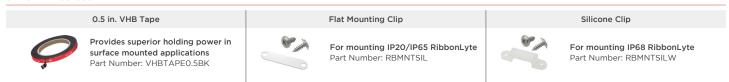


SPECIFICATIONS / DIAGRAM / USAGE GUIDELINES

	STATIC COLOR SERIES 2 RIPRONI VTE E O						
Oneveting Veltage	STATIC COLOR SERIES 2 RIBBONLYTE 5.0						
Operating Voltage	24 V						
Power Consumption	5.0 W/ft (16.4 W/m)						
Current (mA) - 24V	208 mA/ft (683 mA/m)						
LED Pitch	68 LEDs/ft (224 LEDs/m)						
Protection Rating	IP20, IP65, IP68						
Dimming/Control	MLV / 0-10 Volt / ELV / DALI						
Operating Temperature	-40° F to 158° F (-40° C to 70° C)						
Colors	Red	Amber	Green	Blue			
Lumens	187 lm/ft (612 lm/m)	127 lm/ft (415 lm/m)	595 lm/ft (1952 lm/m)	124 lm/ft (408 lm/m)			
LED Beam Angle	120°						
Lamp Life	50,000 Hrs						
Cuttable Length	1.41 in (35.70 mm)						
Constant Voltage	\checkmark						
Lumens/Watt	37 lm/W	26 lm/W	116 lm/W	24 lm/W			
Certifications	UL 2108 Issued: 2016/06/17 Ed: 1 Rev: 2021/10/16 Low Voltage Lighting Systems. CSA C22.2 No. 250.0, General Requirements for Luminaires. ROHS compliant.						
Warranty	IP20: 6 years, IP65/68: 3 years						

24V DIMENSIONS	Top View	Side View	Dimensions
IP20	CUTTABLE EVERY: 1.41 in (35.70 mm)		Width 0.39 in (10 mm) Max Length* 30 ft (9.14 m) Height 0.06 in (1.45 mm)
IP65	CUTTABLE EVERY: 1.41 in (35.70 mm)		Width 0.39 in (10 mm) Max Length* 30 ft (9.14 m) Height 0.1 in (2.5 mm)
IP68	CUTTABLE EVERY: 1.41 in (35.70 mm)	The sale	Width 0.52 in (13.21 mm) Max Length* 30 ft (9.14 m) Height 0.18 in (4.5 mm)

OPTIONAL ACCESSORY



Note: RibbonLyte comes with an adhesive backing, but Acolyte recommends using VHB Tape for extra support in surface mounted applications.

USAGE GUIDELINES

- IP65 and IP68 RibbonLyte cannot be cut in the field. All custom cuts and connections for these models must be performed at the factory to ensure waterproofing standards are met. Any modification of the waterproofing will result in a void warranty.
- When installing this product, consider the surface temperature of the material where it will be mounted. Many building surfaces which are exposed to direct sunlight exceed
 the 70° C / 158° F maximum for which our product is rated. High-risk locations like this should be avoided.
- IP20 RibbonLyte products are for indoor use in dry areas. IP65 RibbonLyte products can be used in indoor dry/damp locations such as bathrooms and kitchens. IP68 RibbonLyte products can be used in wet, outdoor locations around pools and spa tubs, but our products are not intended to be submerged in pools and fountains and do not carry UL676 certification to do so.
- Please refer to the RibbonLyte Proper Usage Guide in our Application Guide for more information. Available for download at AcolyteLED.com.
- This product is compatible with a wide variety of control products including the entire line of Lutron dimming systems.
- For use with Acolyte drivers, 0-10V dimming modules and interface controllers (DMXINF models).
- Use with non-Acolyte supplied drivers is not supported or warrantied.
- Due to the nature of RibbonLyte products, cuttable lengths are generally longer or shorter than the customer requested length. Unless specified, RibbonLyte is factory cut at the shorter cuttable point.
- We reserve the right to make changes to product lineup, specifications, design and finishes at any time without notice.

Acolyte does not warrant or represent that the information is free from errors or omission. The information may change without notice and Acolyte is not in any way liable for the accuracy of any information printed and stored or in any way interpreted or used.



CHANNEL COMPATIBILITY / CHANNEL OPTIONS

IP20 IP65 SURFACE CHANNELS CHANNEL IP68 AC1 AC2 AC3 AS16 AS20G AC4 W: 0.68 in. / 17.2 mm H: 0.34 in. / 8.7 mm Inside: 0.57 in. / 14.6 mm AC5 H: 0.6 in. / 15.2 mm Inside: 0.49 in. / 12.5 mm AR1 AR3 AR10 AR16 AR20 AR25 AS13 / round milky AS13 / square milky AS23 AS23 / square milky AS30 WH35 W: 0.91 in. / 23 mm H: 1.59 in. / 40.5 mm Inside W: 0.83 in. / 21 mm Inside H: 1.32 in. / 33.4 mm W: 1.31 in. / 33.4 mm H: 1.37 in. / 34.8 mm W: 1.37 in. / 35 mm H: 1.47 in. / 37.5 mm Inside: 1.23 in. / 31.2 mm W: 1.31 in. / 33.4 mm H: 1.29 in. / 32.7 mm AR30 Inside W: 1.17 in. / 29.8 mm Inside H: 0.93 in. / 23.6 mm Inside W: 1.22 in. / 31 mm Inside H: 1 in. / 25.3 mm Inside W: 1.22 in. / 31 mm Inside H: 1.07 in. / 27.3 mm Inside W: 0.83 in. / 21 mm Inside H: 0.72 in. / 18.2 mm AR33 AS1 AS₂ AS3 AS₆ AS10 AS13 AT5 AW12 AW38 R1 AS16 W: 1.5 in. / 38 mm H: 1.31 in. / 33.4 mm Inside W: 1.22 in. / 31 mm Inside H: 1.17 in. / 29.8 mm AS20G AS23 CORNER CHANNELS AS30 AS53 AT4 AT5 AW12 AC2 AC4 AC5 AW14 AW38 RECESSED CHANNELS В1 SC3 SC4 SC5 AR25 AR30 WH35 AR1 AR3 AR20 **AR16** W: 0.9 in. / 22.9 mm H: 0.31 in. / 7.87 mm Inside W: 0.49 in. / 12.5 mm W: 1.2 in. / 30.5 mm H: 0.39 in. / 9.9 mm Inside W: 0.81 in. / 20.6 mm W: 1.75 in. / 44.4 mm H: 0.94 in. / 24 mm Inside W: 1.22 in. / 31 mm Inside H: 0.91 in. / 23 mm W: 1.75 in. / 44.4 mm H: 0.55 in. / 14 mm Inside W: 1.22 in. / 31 mm Inside H: 0.51 in. / 13 mm W: 1.18 in. / 30 mm H: 0.8 in. / 20.4 mm Inside W/H: 0.83 in. / 21 mm Inside H: 0.73 in. / 18.5 mm





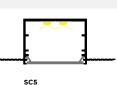


W: 0.98 in. / 24.9 mm H: 1.31 in. / 33.4 mm Inside W: 0.58 in. / 14.8 mm Inside H: 0.63 in. / 16 mm

MUD-IN CHANNELS



SC4 Overall W: 2.5 in. / 63.4 mm Visible W: 1.31 in. / 33.4 mm H: 0.63 in. / 15.9 mm Inside W: 1.22 in. / 31 mm Inside H: 0.5 in. / 12.9 mm



Overall W: 2.5 in. / 63.4 mm Visible W: 1.31 in. / 33.4 mm H: 0.94 in. / 24 mm Inside W: 1.22 in. / 31 mm Inside H: 0.83 in. / 21 mm

DISCLAIMER

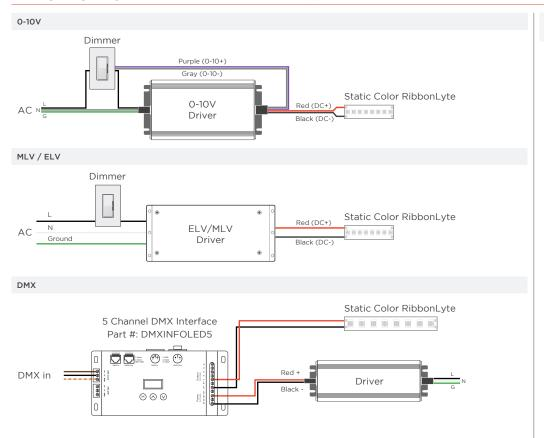
When installing this product take into account the surface temperature of the material this product is mounted to. Many building surfaces which are exposed to direct sunlight exceed the 70°C/158°F maximum that our product is rated for. High risk locations like this should be avoided.

Overall W: 2.62 in. / 66.6 mm Visible W: 0.88 in. / 22.35 mm H: 0.55 in. / 14 mm Inside W: 0.69 in. / 17.5 mm

SC3



WIRING DIAGRAMS



WIRE COLORS PER RIBBONLYTE COLOR

STATIC COLOR SERIES 2 Red Wire (+) Positive Black Wire (-) Negative

ACTUAL POWER CONSUMPTION

Length (ft)	Length (m)	Actual Power Consumed (W)	Average Wattage (W/ft)	Average Wattage (W/m)	Actual Current Drawn (A)
5	1.52	25.02	5.00	16.41	1.043
10	3.05	47.74	4.77	15.66	1.989
15	4.57	67.73	4.52	14.81	2.822
20	6.10	84.93	4.25	13.93	3.539
25	7.62	95.32	3.81	12.51	3.972
30	9.15	99.93	3.33	10.93	4.164

NOTE: Quotes use nominal values. We highly recommend using nominal wattages for all customer calculations. Allow for a 15% buffer (10% driver, 5% fixture) in these calculations as performance may vary. Acolyte is not liable for product performance if these tables are used instead of nominal values when orders are placed.

REV.16OCT2024

GLOBAL HQ

320 Murray Hill Pkwy East Rutherford, NJ 07073 T: (+1) 212 629 6830 E: Sales-US@GENLEDBrands.com

in linkedin.com/company/genledacolyte

EUROPEAN HQ

De Corridor 16K 3621ZB Breukelen Netherlands T: (+31) 346 235 000 E: SalesEurope@GENLEDBrands.com

facebook.com/acolyteled

instagram.com/acolyte_led

MEINA HQ

T: (+971) 4 701 7901

PO Box 371378, #823, Building 4EA

E: SalesMEINA@genledbrands.com

Dubai Airport Free Zone, Dubai, UAE

ASIA-PACIFIC HQ

Room 402, Building D Shenshi Tongchuang Science and Technology Park No. 16 Hongyin Road Xingqiang Community, Xinhu Street Guangming District, Shenzhen, China 518107 Sales: (+86) 139 1836 3905 Office: (+86) 755 8529 0710 E: Sales-Pacific@GENLEDBrands.com