

Date Project

Notes

#### STATIC WHITE SERIES 2 RIBBONLYTE 6.0

Our Series 2 Static White RibbonLyte provides a 40% or more increase in lumens per watt, lumens per foot and LEDs per foot. Our Series 2 product line offers a 90+ CRI with tighter LED spacing and shorter cuttable lengths for improved design flexibility.

- 6.0 W/ft (19.7 W/m)
- · Create a custom fixture with our channels
- 9 white color temperatures
- 90+ CRI
- · 2-Step MacAdam ellipse binning

### Applications:

Commercial Entertainment Healthcare

Hospitality Museums **Public Spaces**  Residential Retail





RoHS

**IP20** 

**IP65**\*

\* 1800K, 2000K, 2200K are not available in IP65 and IP68

**IP68** 










#### ORDERING GUIDE

Category	CRI	Ribbon Type & IP Rating	Wattage & Color	
RB	90			
RB - RIBBONLYTE	90 - 90+ CRI Static White	SWS220 - Static White Series 2 IP20	<b>6.018</b> - 6.0 W/ft 1800K (IP20 Only)	<b>6.030</b> - 6.0 W/ft 3000K
		SWS265 - Static White Series 2 IP65	<b>6.020</b> - 6.0 W/ft 2000K (IP20 Only)	<b>6.035</b> - 6.0 W/ft 3500K
		(2400K, 2700K, 3000K, 3500K, 4000K, 6000K Only)	<b>6.022</b> - 6.0 W/ft 2200K (IP20 Only)	<b>6.040</b> - 6.0 W/ft 4000K
		SWS268 - Static White Series 2 IP68	<b>6.024</b> - 6.0 W/ft 2400K	6.060 - 6.0 W/ft 6000K
		(2400K, 2700K, 3000K, 3500K, 4000K, 6000K Only)	6.027 - 6.0 W/ft 2700K	

# CONNECTION OPTIONS



#### Standard cable length if not specified:

- 1. 12 in. cable with bare wire (custom length up to 20 feet)
- 2. Standard 12 in. cable with IP67 connectors (custom length up to 10 feet)
- 3. Daisy chain with 3 in. cable between runs (custom length up to 36 in.)
- 4. 3 in. cable between IP67 connector and RibbonLyte (custom length up to 18 in.)
- 5. Standard 12 in. cable with bare wire (custom length up to 10 feet)

Note: IP67 connectors are used for both IP20 and IP65/IP68 RibbonLyte

# **AVAILABLE COLOR TEMPERATURES**



Acolyte does not warrant or represent that the information is free from errors or omission. The information may change without notice and Acolyte is not in any way liable for the accuracy of any information printed and stored or in any way interpreted or used.



### SPECIFICATIONS / DIAGRAM / USAGE GUIDELINES

	STATIC WHITE SERIES 2 RIBBONLYTE 6.0								
Operating Voltage	24 V								
Power Consumption				6.0	O W/ft (19.7 W/n	n)			
Current (mA) - 24V				250	mA/ft (820 mA,	/m)			
LED Pitch				68 LI	EDs/ft (224 LEDs	s/m)			
Protection Rating			IP20, IP65,	IP68 (1800K, 20	00K, and 2200K	are only availab	le in IP20)		
Dimming/Control				MLV /	0-10 Volt / ELV ,	/ DALI			
Operating Temperature	-40° F to 158° F (-40° C to 70° C)								
Colors Temperatures	1800K	2000K	2200K	2400K	2700K	3000K	3500K	4000K	6000K
MacAdam's Ellipses (SDCM)	2-Step Binning								
Lumens	490 lm/ft (1607 lm/m)	570 lm/ft (1870 lm/m)	634 lm/ft (2080 lm/m)	660 lm/ft (2165 lm/m)	732 lm/ft (2401 lm/m)	792 lm/ft (2598 lm/m)	792 lm/ft (2598 lm/m)	780 lm/ft (2558 lm/m)	768 lm/ft (2519 lm/m)
Binning Tolerance	+/- 100K								
LED Beam Angle	120°								
Lamp Life	50,000 Hrs								
Cuttable Length	1.41 in (35.70 mm)								
CRI - All Color Temp.	90+ CRI								
Lumens/Watt	82 lm/W	95 lm/W	106 lm/W	110 lm/W	122 lm/W	132 lm/W	132 lm/W	130 lm/W	128 lm/W
Constant Voltage	✓								
Certifications	UL 2108 Issued: 2016/06/17 Ed: 1 Rev: 2021/10/16 Low Voltage Lighting Systems. CSA C22.2 No. 250.0, General Requirements for Luminaires. RoHS compliant.								
Warranty	IP20: 6 years, IP65/68: 3 years								

24V DIMENSIONS	Top View	Side View	Dimensions
IP20	CUTTABLE EVERY: 1.41 in (35.70 mm)		Width 0.39 in (10 mm)  Max Length* 28 ft (8.5 m)  Height 0.06 in (1.45 mm)
IP65	CUTTABLE EVERY: 1.41 in (35.70 mm)		Width 0.39 in (10 mm)  Max Length* 28 ft (8.5 m)  Height 0.1 in (2.5 mm)
IP68	CUTTABLE EVERY: 1.41 in (35.70 mm)		Width 0.52 in (13.21 mm)  Max Length* 28 ft (8.5 m)  Height 0.18 in (4.5 mm)

# OPTIONAL ACCESSORY

0.5 in. VHB Tape Flat Mounting Clip Silicone Clip



Provides superior holding power in surface mounted applications Part Number: VHBTAPE0.5BK



For mounting IP20/IP65 RibbonLyte Part Number: RBMNTSIL



For mounting IP68 RibbonLyte Part Number: RBMNTSILW

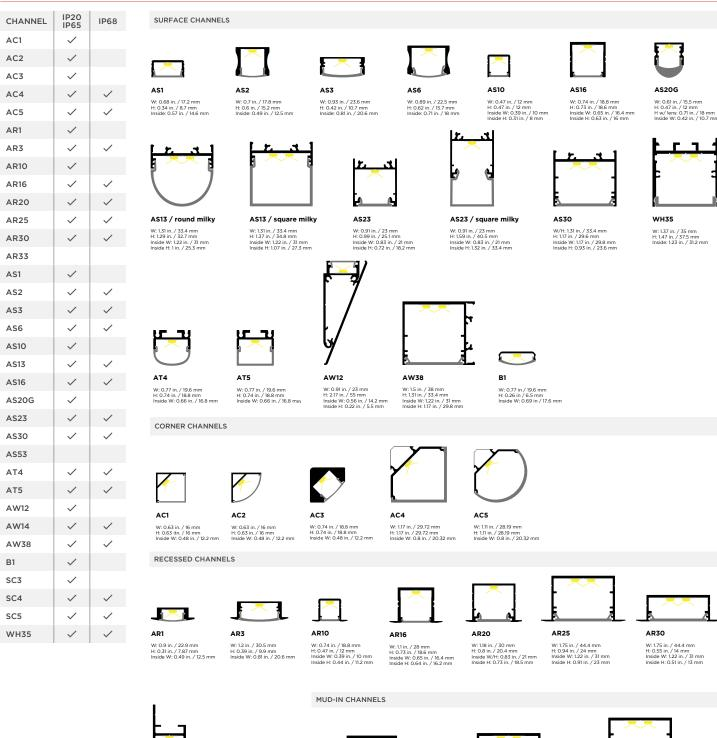
Note: RibbonLyte comes with an adhesive backing, but Acolyte recommends using VHB Tape for extra support in surface mounted applications.

#### **USAGE GUIDELINES**

- IP65 and IP68 RibbonLyte cannot be cut in the field. All custom cuts and connections for these models must be performed at the factory to ensure waterproofing standards are met. Any modification of the waterproofing will result in a void warranty.
- When installing this product, consider the surface temperature of the material where it will be mounted. Many building surfaces which are exposed to direct sunlight exceed
  the 70° C / 158° F maximum for which our product is rated. High-risk locations like this should be avoided.
- IP20 RibbonLyte products are for indoor use in dry areas. IP65 RibbonLyte products can be used in indoor dry/damp locations such as bathrooms and kitchens. IP68 RibbonLyte products can be used in wet, outdoor locations around pools and spa tubs, but our products are not intended to be submerged in pools and fountains and do not carry UL676 certification to do so.
- · Please refer to the RibbonLyte Proper Usage Guide in our Application Guide for more information. Available for download at AcolyteLED.com.
- This product is compatible with a wide variety of control products including the entire line of Lutron dimming systems.
- For use with Acolyte drivers, 0-10V dimming modules and interface controllers (DMXINF models).
- Use with non-Acolyte supplied drivers is not supported or warrantied.
- Due to the nature of RibbonLyte products, cuttable lengths are generally longer or shorter than the customer requested length. Unless specified, RibbonLyte is factory cut at the shorter cuttable point.
- We reserve the right to make changes to product lineup, specifications, design and finishes at any time without notice.



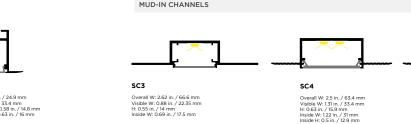
# CHANNEL COMPATIBILITY / CHANNEL OPTIONS



# AW14

W: 0.98 in. / 24.9 mm H: 1.31 in. / 33.4 mm Inside W: 0.58 in. / 14.8 mm Inside H: 0.63 in. / 16 mm





# **DISCLAIMER**

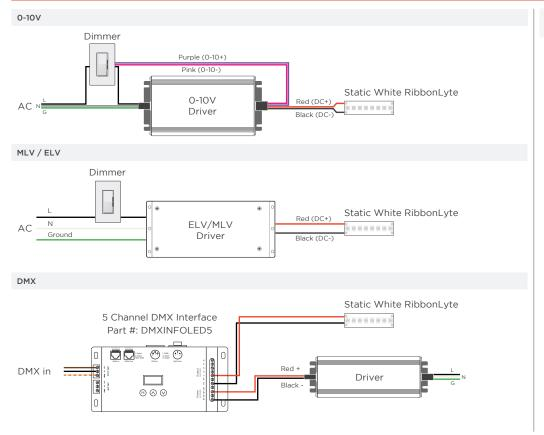
When installing this product take into account the surface temperature of the material this product is mounted to. Many building surfaces which are exposed to direct sunlight exceed the 70°C/158°F maximum that our product is rated for. High risk locations like this should be avoided.

SC5

Overall W: 2.5 in. / 63.4 mm Visible W: 1.31 in. / 33.4 mm H: 0.94 in. / 24 mm Inside W: 1.22 in. / 31 mm Inside H: 0.83 in. / 21 mm



# WIRING DIAGRAMS



## WIRE COLORS PER RIBBONLYTE COLOR

STATIC WHITE SERIES 2 Red Wire (+) Positive Black Wire (-) Negative

# **ACTUAL CONSUMED POWER**

Length (ft   m)	Average Wattage (W/ft   W/m)	Actual Power Consumed (W)	Actual Current Drawn (mA)
28   8.5 (Max)	3.67   12.09	102.8	4283.3
25   7.6	3.95   13	98.8	4116.7
20   6.1	4.36   14.28	87.1	3629.2
15   4.6	4.69   15.28	70.3	2929.2
10   3	5.64   18.8	56.4	2350
5   1.5	5.64   18.8	28.2	1175