

Date Project

Notes


2.4 STATIC WHITE LINEA RIBBONLYTE

Static White Linea RibbonLyte features a "chip on board" design and a special raised coating that allows for diode-free light even without a diffuser lens. A tight pitch of 12 LED chips per inch ensures that either in direct view or in a complete channel fixture, high-CRI Static White Linea RibbonLyte won't show individual diodes in any of four dimmable CCTs ranging from 2700K to 4000K.

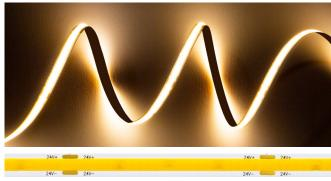
- 2700K, 3000K, 3500K, 4000K
- 1.97 in. (50 mm) cut length
- 67-83 lm/W
- 90+ CRI
- IP67 models available upon request
- Closet rated (standalone or surface channels)

Applications:

Commercial Entertainment Healthcare Hospitality Museums Public Spaces Residential Retail









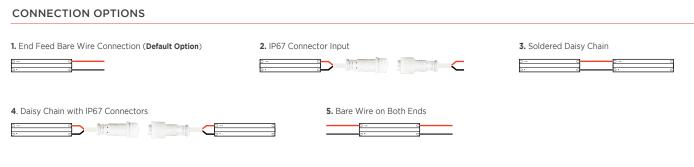


RoHS

IP20

ORDERING GUIDE

Category	CRI	Ribbon Type & IP Rating	Wattage & Color
RB	90	LINEA20	
RB - RIBBONLYTE	90 - 90+ CRI Static White	LINEA20 - Linea RibbonLyte IP20	2.427 - 2.4 W/ft 2700K
			2.430 - 2.4 W/ft 3000K
			2.435 - 2.4 W/ft 3500K
			2.440 - 2.4 W/ft 4000K




Standard cable length if not specified:

- 1. 12 in. cable with bare wire (custom length up to 20 feet)
- 2. Standard 12 in. cable with IP67 connectors (custom length up to 10 feet)
- ${\bf 3.}$ Daisy chain with 3 in. cable between runs (custom length up to 36 in.)
- 4. 3 in. cable between IP67 connector and RibbonLyte (custom length up to 18 in.)
- ${f 5.}$ Standard 12 in. cable with bare wire (custom length up to 10 feet on both ends)

Note: IP67 connectors are used for both IP20 and IP67 RibbonLyte

AVAILABLE COLOR TEMPERATURES





SPECIFICATIONS / DIAGRAM / USAGE GUIDELINES

	2.4 STATIC WHITE LINEA RIBBONLYTE					
Operating Voltage	24V					
Power Consumption	2.4 W/ft (8 W/m)					
Current (mA) - 24V	100 mA/ft (328 mA/m)					
LED Pitch	146 LEDs/ft (480 LEDs/m)					
Protection Rating	IP20 (IP67 models available upon request)					
Dimming/Control	MLV / 0-10 Volt / Lutron Hi-Lume 1% dimming & Hi-Lume Premier 0.1% L3D0 LED drivers / Lutron VIVE code compliance available / ELV / DALI					
Operating Temperature	-40° F to 158° F (-40° C to 70° C)					
Colors Temperatures	2700K	3000K	3500K	4000K		
Lumens	161 lm/ft (528 lm/m)	170 lm/ft (559 lm/m)	199 lm/ft (654 lm/m)	199 lm/ft (654 lm/m)		
LED Beam Angle	180°					
Minimum Bend Diameter	1.97 in. (50 mm)					
Cuttable Length	1.97 in. (50 mm)					
CRI - All Color Temp.	90+ CRI					
Lumens/Watt	67 lm/W	71 lm/W	83 lm/W	83 lm/W		
Certifications	UL, CE, ROHS Suitable for use in closets, compliant with NFPA® 70, NEC® Section 410.16 (A)(3) and 410.16 (C)(5).					
Warranty	3 years					

DIMENSIONS	Top View	Side View	Dimensions
IP20	D-3W G D- G CUTTABLE EVERY: 1.97 in (50 mm)		Width 0.24 in. (6 mm) Max Length 21.3 ft (6.5 m) Height 0.09 in. (2.2 mm)

OPTIONAL ACCESSORY



Note: RibbonLyte comes with an adhesive backing, but Acolyte recommends using VHB Tape for extra support in surface mounted applications.

USAGE GUIDELINES

- · IP65 and IP68 RibbonLyte cannot be cut in the field. All custom cuts and connections for these models must be performed at the factory to ensure waterproofing standards are met. Any modification of the waterproofing will result in a void warranty.
- When installing this product, consider the surface temperature of the material where it will be mounted. Many building surfaces which are exposed to direct sunlight exceed the 70° C / 158° F maximum for which our product is rated. High-risk locations like this should be avoided.
- IP20 RibbonLyte products are for indoor use in dry areas. IP65 RibbonLyte products can be used in indoor dry/damp locations such as bathrooms and kitchens. IP68 RibbonLyte products can be used in wet, outdoor locations around pools and spa tubs, but our products are not intended to be submerged in pools and fountains and do not carry UL676 certification to do so.
- Please refer to the RibbonLyte Proper Usage Guide in our Application Guide for more information. Available for download at AcolyteLED.com. This product is compatible with a wide variety of control products including the entire line of Lutron dimming systems.
- For use with Acolyte drivers, 0-10V dimming modules and interface controllers (DMXINF models).
- Use with non-Acolyte supplied drivers is not supported or warrantied.
- Due to the nature of RibbonLyte products, cuttable lengths are generally longer or shorter than the customer requested length. Unless specified, RibbonLyte is factory cut at the shorter cuttable point.
- We reserve the right to make changes to product lineup, specifications, design and finishes at any time without notice.

Acolyte does not warrant or represent that the information is free from errors or omission. The information may change without notice and Acolyte is not in any way liable for the accuracy of any information printed and stored or in any way interpreted or used.



CHANNEL COMPATIBILITY / CHANNEL OPTIONS

CHANNEL	IP20	SURFACE MOUN	TED CHANNELS						
AC1	~	LENS OPTIONS:	C - Clear F - F	rosted K - Black	M - Milky NP - N	Narrow Prismatic V	VP - Wide Prismatic	RM - Round Milky	SM - Square Milk
AC2	/								
AC3	~								
AC4	/								
AC5	~							I am	
AR8	~								
AR10	~	AC1	AC2	AC3	AC4	AC5	AS1	AS2	AS3
AR20	~	C, F, M	C, F, M	C, F, M	C, F, M	C, F, M	C, F, M	C, F, M	C, F, M
AR25	~			.		—			
AR30	~								
AR33									
AS1	/			137					0
AS2	~	AS6	AS10	AS12	AS13	AS20G	AS23	AS30	AT4
AS3	/	C, F, M	C, M	RM	RM, SM	G	C, K, M, SM	M, RM, SM	C, F, M
AS6	~			.					—
AS10	/								
AS12	~		É						
AS13	~	6 6				in or			ce'
AS20G	~	AT5	AW10	AW12	AW14	AW38	B1	B2	ROUND12
AS23	~	C, F, M	C, K, M	C, K, M, RM	C, K, M	M, RM, SM	C, F, M	RM	C, K, M
AS30	~								
AS53									
AT4	~								
AT5	/	0 0							
AW10	~	WH35							
AW12	~	C, F, M							
AW14	~								
AW38	/								
B1	/	RECESSED CHA	NNELS						
B2	/	LENS OPTIONS:	C - Clear F - F	rosted K - Black	M - Milky NP - N	Narrow Prismatic V	VP - Wide Prismatic	RM - Round Milky	SM - Square Milk
ROUND12	~	22.10 070110.	2 0.00.				mac i namatic	riodila i liiky	oqua.c i iiin
SC3	✓								
SC4	~								
SC5	✓						THE REAL PROPERTY.		
SC6	~				1		111		
WH35	✓		-	4					
		AR8 C, F, M	AR10 C, M	AR20 C, K, M, SM	AR25 M, RM, SM	AR30 M, RM, SM	SC3 M	SC4 M, RM, SM	SC5 M, RM, SM

DISCLAIMER

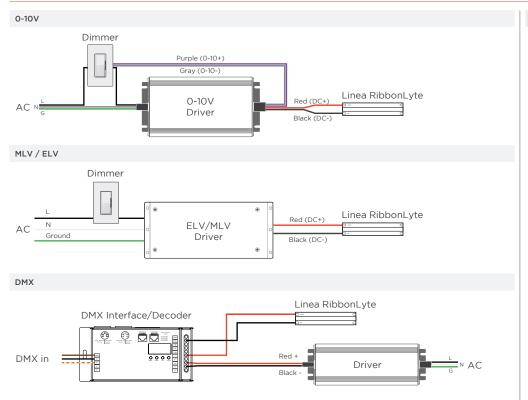
When installing this product take into account the surface temperature of the material this product is mounted to. Many building surfaces which are exposed to direct sunlight exceed the 70°C/158°F maximum that our product is rated for. High risk locations like this should be avoided.

Our IP68 product is not intended to be submerged in pools and fountains and does not carry UL676 certification to do so.





WIRING DIAGRAMS



WIRE COLORS PER RIBBONLYTE COLOR

STATIC WHITE
Red Wire (+) Positive
Black Wire (-) Negative