

Date Project

Notes

12.0 RGBW/A DOUBLE ROW RIBBONLYTE

This LED tape is twice as nice! RGBW and RGBA Double Row RibbonLyte provide powerful light output for our widest channels. Doubling the number of diodes helps light blend for superior dotfree solutions. Design custom channel fixtures with our aluminum extrusions and RGBW or RGBA Double Row RibbonLyte that lets you tune your light to more than 16 million unique colors! RGBW is available with White LEDs at 2700K, 3000K or 4000K for brightness. RGBA uses Amber LEDs for rich pastels.

- RGBW (White LEDs at 2700K, 3000K, 4000K)
- RGBA (uses Amber LEDs for rich pastels)
- 72 LEDs/ft (240 LEDs/m)
- 1.3 in. (33 mm) cut lengths
- IP20 for interior use
- · Provides premium color blending
- 12.0 W/ft (39.4 W/m)
- RGBW all on: Up to 86 lm/W
- RGBA all on: 63 lm/W
- RGBW all on: Up to 1029.88 lm/ft (3378.01 lm/m)
- RGBA all on: 761.28 lm/ft (2497 lm/m)



Commercial Entertainment Healthcare

Hospitality Museums

Residential Retail

Public Spaces









RoHS

IP20


ORDERING GUIDE

Category	CRI	Ribbon Type & IP Rating	Wattage + Color
RB	0	RGBWADR20	
RB - Ribbonlyte	O - Color Changing	RGBWADR20 - RGBW/A Double Row IP20	12.0RGB27 - 12.0 W/ft (39.4 W/m) RGB+2700K
			12.0RGB30 - 12.0 W/ft (39.4 W/m) RGB+3000K
			12.0RGB40 - 12.0 W/ft (39.4 W/m) RGB+4000K
			12.0RGBA - 12.0 W/ft (39.4 W/m) RGB+Amber

ODB ODB ODB ODB

OB OB OB OB

CONNECTION OPTIONS





- 1. 12 in. cable with bare wire (custom length up to 20 feet)
- 2. Standard 12 in. cable with IP67 connectors (custom length up to 10 feet)
- 3. Daisy chain with 3 in, cable between runs (custom length up to 36 in.)
- 4. 3 in. cable between IP67 connector and RibbonLyte (custom length up to 18 in.)
- 5. Standard 12 in. cable with bare wire (custom length up to 10 feet)

AVAILABLE COLORS



08 08 08 08





SPECIFICATIONS / DIAGRAM / USAGE GUIDELINES

	12.0 RGBW/A DOUBLE ROW RIBBONLYTE
Operating Voltage	24 V
Colors	RGBW (2700K, 3000K, 4000K), RGBA (Amber)
Current (mA)	500 mA/ft (1410 mA/m)
LED Pitch	72 LEDs/ft (240 LED/m)
Protection Rating	IP20
Dimming/Control	DMX
Operating Temperature	-22° F to 140° F (-30° C to 60° C)
LED Beam Angle	120°
Lamp Life	50,000 Hours
Cuttable Length	1.3 in (33 mm)
Constant Voltage	\checkmark
Cable Length	12 in (30.5 cm)
Certifications	UL 2108 Issued: 2016/06/17 Ed: 1 Rev: 2021/10/16 Low Voltage Lighting Systems. CSA C22.2 No. 250.0, General Requirements for Luminaires. ROHS compliant. CE

RGBW (2700K)					
	Red	Green	Blue	White (2700K)	All On
Power Consumption	3.0 W/ft (9.84 W/m)	3.0 W/ft (9.84 W/m)	3.0 W/ft (9.84 W/m)	3.0 W/ft (9.84 W/m)	12.0 W/ft (39.4 W/m)
Lumen	194.72 lm/ft (638.68 lm/m)	488.07 lm/ft (1600.87 lm/m)	121.04 lm/ft (397.01 lm/m)	340.25 lm/ft (1116.02 lm/m)	874.98 lm/ft (2869.93 lm/m)
Efficacy	65 lm/W	163 lm/W	40 lm/W	113 lm/W	73 lm/W
RGBW (3000K)					
	Red	Green	Blue	White (3000K)	All On
Power Consumption	3.0 W/ft (9.84 W/m)	3.0 W/ft (9.84 W/m)	3.0 W/ft (9.84 W/m)	3.0 W/ft (9.84 W/m)	12.0 W/ft (39.4 W/m)
Lumen	156.4 lm/ft (512.99 lm/m)	438.17 lm/ft (1437.2 lm/m)	102.68 lm/ft (336.79 lm/m)	367.99 lm/ft (1207.01 lm/m)	1029.88 lm/ft (3378.01 lm/m)
Efficacy	52 lm/W	146 lm/W	34 lm/W	123 lm/W	86 lm/W
		RGBW	(4000K)		
	Red	Green	Blue	White (4000K)	All On
Power Consumption	3.0 W/ft (9.84 W/m)	3.0 W/ft (9.84 W/m)	3.0 W/ft (9.84 W/m)	3.0 W/ft (9.84 W/m)	12.0 W/ft (39.4 W/m)
Lumen	156.83 lm/ft (514.4 lm/m)	521.65 lm/ft (1711.01 lm/m)	109.02 lm/ft (357.59 lm/m)	458.84 lm/ft (1505 lm/m)	1004.57 lm/ft (3294.99 lm/m)
Efficacy	52 lm/W	174 lm/W	36 lm/W	153 lm/W	84 lm/W
RGBA (Amber)					
	Red	Green	Blue	Amber	All On
Power Consumption	3.0 W/ft (9.84 W/m)	3.0 W/ft (9.84 W/m)	3.0 W/ft (9.84 W/m)	3.0 W/ft (9.84 W/m)	12.0 W/ft (39.4 W/m)
Lumen	132.23 lm/ft (433.71 lm/m)	439.02 lm/ft (1439.99 lm/m)	95.85 lm/ft (314.39 lm/m)	133.26 lm/ft (437.09 lm/m)	761.28 lm/ft (2497 lm/m)
Efficacy	44 lm/W	146 lm/W	32 lm/W	44 lm/W	63 lm/W

24V DIMENSIONS Top View Side View Dimensions

IP20



CUTTABLE EVERY: 1.3 in (33 mm)

Width: 1.02 in. (26 mm)

Max Length: 14 ft 9 in. (4.5 m)

Height: 0.09 in. (2.3 mm)

OPTIONAL ACCESSORY

1 in. VHB Tape



Provides superior holding power in surface mounted applications ${\sf Part\ Number:\ VHBTAPE1.0BK}$

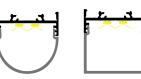
Note: RibbonLyte comes with an adhesive backing, but Acolyte recommends using VHB Tape for extra support in surface mounted applications.



CHANNEL COMPATIBILITY / CHANNEL OPTIONS


AC1 AC2 AC3 AC4 AC5 AR1 AR3 AR10 AR16 AR20 AR25 AR30 AR31 AS1 AS2 AS3 AS6 AS10 AS13 AS1 AS2 AS3 AS6 AS10 AS13 AS16 AS20G AS23 AS30 AS53 AT4 AT5 AW12 AW14 AW38 B1 SC3 SC4 SC5 WH35	CHANNEL	IP20
AC2 AC3 AC4 AC5 AR1 AR3 AR10 AR16 AR20 AR25 AR30 AR33 AS1 AS2 AS3 AS6 AS10 AS13 AS16 AS20G AS23 AS30 AS53 AT4 AT5 AW12 AW14 AW38 B1 SC3 SC4 SC5	CHANNEL	IPZU
AC3 AC4 AC5 AR1 AR3 AR10 AR16 AR20 AR25 AR30 AR33 AS1 AS2 AS3 AS6 AS10 AS13 AS16 AS20G AS23 AS30 AS53 AT4 AT5 AW12 AW14 AW38 B1 SC3 SC4 SC5		
AC4 AC5 AR1 AR3 AR10 AR16 AR20 AR25 AR30 AR33 AS1 AS2 AS3 AS6 AS10 AS13 AS16 AS20G AS23 AS30 AS53 AT4 AT5 AW12 AW14 AW38 B1 SC3 SC4 SC5		
AC5 AR1 AR3 AR10 AR16 AR20 AR25 AR30 AR33 AS1 AS2 AS3 AS6 AS10 AS13 AS16 AS20G AS23 AS30 AS53 AT4 AT5 AW12 AW14 AW38 B1 SC3 SC4 SC5 V		
ARI AR3 AR10 AR16 AR20 AR25 AR30 AR33 AS1 AS2 AS3 AS6 AS10 AS13 AS16 AS20G AS23 AS30 AS53 AT4 AT5 AW12 AW14 AW38 B1 SC3 SC4 SC5 ✓		
AR3 AR10 AR16 AR20 AR25 AR30 AR33 AS1 AS2 AS3 AS6 AS10 AS13 AS16 AS20G AS23 AS30 AS53 AT4 AT5 AW12 AW14 AW38 B1 SC3 SC4 SC5		
AR10 AR16 AR20 AR25 AR30 AR33 AS1 AS2 AS3 AS6 AS10 AS13 AS16 AS20G AS23 AS30 AS53 AT4 AT5 AW12 AW14 AW38 B1 SC3 SC4 SC5		
AR16 AR20 AR25 AR30 AR33 AS1 AS1 AS2 AS3 AS6 AS10 AS13 AS16 AS20G AS23 AS30 AS53 AT4 AT5 AW12 AW14 AW38 B1 SC3 SC4 SC5		
AR20 AR25 AR30 AR33 AS1 AS2 AS3 AS6 AS10 AS13 AS16 AS20G AS23 AS30 AS53 AT4 AT5 AW12 AW14 AW38 B1 SC3 SC4 SC5		
AR25	AR16	
AR30	AR20	
AR33		/
AS1 AS2 AS3 AS6 AS10 AS13 AS16 AS20G AS23 AS30 AS53 AT4 AT5 AW12 AW14 AW38 B1 SC3 SC4 SC5	AR30	/
AS2 AS3 AS6 AS10 AS13 AS16 AS20G AS23 AS30 AS53 AT4 AT5 AW12 AW14 AW38 B1 SC3 SC4 SC5		✓
AS3 AS6 AS10 AS13 AS16 AS20G AS23 AS30 AS53 AT4 AT5 AW12 AW14 AW38 B1 SC3 SC4 SC5	AS1	
AS6 AS10 AS13 AS16 AS20G AS23 AS30 AS53 AT4 AT5 AW12 AW14 AW38 B1 SC3 SC4 SC5	AS2	
AS10 AS13 AS16 AS20G AS23 AS30 AS53 AT4 AT5 AW12 AW14 AW38 B1 SC3 SC4 SC5	AS3	
AS13	AS6	
AS16 AS20G AS23 AS30 AS53 AT4 AT5 AW12 AW14 AW38 B1 SC3 SC4 SC5	AS10	
AS20G AS23 AS30 AS53 AT4 AT5 AW12 AW14 AW38 B1 SC3 SC4 SC5	AS13	/
AS23 AS30 AS53 AT4 AT5 AW12 AW14 AW38 B1 SC3 SC4 SC5	AS16	
AS30	AS20G	
AS53	AS23	
AT4 AT5 AW12 AW14 AW38 B1 SC3 SC4 SC5	AS30	/
AT5 AW12 AW14 AW38 B1 SC3 SC4 V SC5	AS53	/
AW12 AW34 AW38 B1 SC3 SC4 SC5	AT4	
AW14 AW38 B1 SC3 SC4 V SC5 V	AT5	
AW38	AW12	
B1 SC3 SC4 ✓ SC5 ✓	AW14	
SC3 SC4 SC5 ✓	AW38	
SC4	B1	
SC5 ✓	SC3	
	SC4	/
WH35 🗸	SC5	
	WH35	/

SURFACE CHANNELS













AS13 / round milky

W: 1.31 in. / 33.4 mm H: 1.29 in. / 32.7 mm Inside W: 1.22 in. / 31 mm Inside H: 1 in. / 25.3 mm

AS13 / square milky

W: 1.31 in. / 33.4 mm H: 1.37 in. / 34.8 mm Inside W: 1.22 in. / 31 mm Inside H: 1.07 in. / 27.3 mm

W/H: 1.31 in. / 33.4 mm H: 1.17 in. / 29.6 mm Inside W: 1.17 in. / 29.8 mm Inside H: 0.93 in. / 23.6 mm

AS53

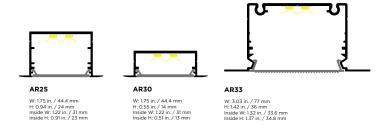
W: 2.09 in. / 53 mm H: 2.09 in. / 53 mm Inside W: 1.32 in. / 33.6 mm Inside H: 2 in. / 51 mm

AW38

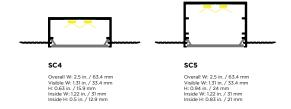
WH35

W: 1.37 in. / 35 mm H: 1.47 in. / 37.5 mm Inside: 1.23 in. / 31.2 mm

RECESSED CHANNELS



MUD-IN CHANNELS



DISCLAIMER

When installing this product take into account the surface temperature of the material this product is mounted to. Many building surfaces which are exposed to direct sunlight exceed the 140 °F (60 °C) maximum that our product is rated for. High risk locations like this should be avoided.



WIRING DIAGRAMS

DMX RGBW/A Double Row RibbonLyte 5 Channel DMX Interface Part #: DMXINFOLED5 DMX in Driver

WIRE COLORS PER RIBBONLYTE COLOR

RGBW/A

Black (+) Positive Green Wire (-) goes to Green Channel Red Wire (-) goes to Red Channel Blue Wire (-) goes to Blue Channel White Wire (-) goes to White Channel

USAGE GUIDELINES

- IP65 and IP68 RibbonLyte cannot be cut in the field. All custom cuts and connections for these models must be performed at the factory to ensure waterproofing standards are met. Any modification of the waterproofing will result in a void warranty.
- When installing this product, consider the surface temperature of the material where it will be mounted. Many building surfaces which are exposed to direct sunlight exceed the 70° C / 158° F maximum for which our product is rated. High-risk locations like this should be avoided.
- IP20 RibbonLyte products are for indoor use in dry areas. IP65 RibbonLyte products can be used in indoor dry/damp locations such as bathrooms and kitchens. IP68 RibbonLyte products can be used in wet, outdoor locations around pools and spa tubs, but our products are not intended to be submerged in pools and fountains and do not carry UL676 certification to do so.
- Please refer to the RibbonLyte Proper Usage Guide in our Application Guide for more information. Available for download at AcolyteLED.com.
- This product is compatible with a wide variety of control products including the entire line of Lutron dimming systems.
- For use with Acolyte drivers, 0-10V dimming modules and interface controllers (DMXINF models). Use with non-Acolyte supplied drivers is not supported or warrantied.
- Due to the nature of RibbonLyte products, cuttable lengths are generally longer or shorter than the customer requested length. Unless specified, RibbonLyte is factory cut at the shorter cuttable point.
- · We reserve the right to make changes to product lineup, specifications, design and finishes at any time without notice.

Acolyte does not warrant or represent that the information is free from errors or omission. The information may change without notice and Acolyte is not in any way liable for the accuracy of any information printed and stored or in any way interpreted or used.