

Date

Notes

### 4.4 RGBW SERIES 2 RIBBONLYTE

4.4 RGBW Series 2 RibbonLyte is a color changing ribbon controlled with DMX. Each diode uses four separate chips (red, green, blue and white) to provide flawless color blending. Three CCT choices (2700K, 3000K, 4000K) deliver varied levels of brightness. Our RGBW Series 2 RibbonLyte offers better pixel density and shorter cut lengths for more custom fixture options than ever before.

- Color changing with DMX controls
- Improved pitch of 36 LEDs per foot
- Increased efficacy and lumen output
- Tighter cut lengths of 2 in. (50 mm)

## **Applications:**

Commercial Entertainment Healthcare Hospitality Residential Museums Retail Public Spaces










## ORDERING GUIDE

Category	CRI	Ribbon Type & IP Rating	Wattage + Color
	CINI		Wallage - Color
RB	0	RGBWS220	
<b>RB</b> - Ribbonlyte	0 - Color Changing	RGBWS220 - RGBW Series 2 IP20	4.4RGB27 - 4.4 RGB + 2700K 4.4RGB40 - 4.4 RGB + 4000K
			4.4RGB30 - 4.4 RGB + 3000K

### CONNECTION OPTIONS



### Standard cable length if not specified:

1. 12 in. cable with bare wire (custom length up to 20 feet)

2. Standard 12 in. cable with IP67 connectors (custom length up to 10 feet)

3. Daisy chain with 3 in. cable between runs (custom length up to 36 in.)
4. 3 in. cable between IP67 connector and RibbonLyte (custom length up to 18 in.)

Standard 12 in. cable with bare wire (custom length up to 10 feet)

Note: IP67 connectors are used for both IP20 and IP65/IP68 RibbonLyte

Note: IP67 connectors are used for both IP20 and IP65/IP68 RibbonLyte

### AVAILABLE COLORS





## SPECIFICATIONS / DIAGRAM / USAGE GUIDELINES

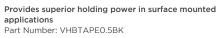
	4.4 RGBW Series 2 RibbonLyte		
Operating Voltage	24 V		
Power Consumption	4.4 W/ft (14.4 W/m)		
Current (mA) - 24V	183 mA/ft (602 mA/m)		
LED Pitch	36 LEDs/ft (120 LED/m)		
Protection Rating	IP20		
Dimming/Control	DMX		
Operating Temperature	-40° F to 140° F (-40° C to 60° C)		
Colors/Color Temperatures	RGBW (2700K), RGBW (3000K), RGBW (4000K)		
Lumens - RGBW	200 lm/ft (656 lm/m) All LEDs at 100%		
LED Beam Angle	120°		
Lamp Life	50,000 Hours		
Cuttable Length	1.97 in (50 mm)		
Lumens/Watt - RGBW	45 lm/W (All LEDs at 100%)		
Constant Voltage	$\checkmark$		
Cable Length	12 in (30.5 cm)		
Certifications	UL 2108 Issued: 2016/06/17 Ed: 1 Rev: 2021/10/16 Low Voltage Lighting Systems. CSA C22.2 No. 250.0, General Requirements for Luminaires. ROHS compliant		

DIMENSIONS	Top View	Side View	Dimensions
IP20	CUTTABLE EVERY: 1.97 in (50 mm)		Width 0.47 in (12 mm) Max Length 19 ft 8 in (6 m) Height 0.09 in (2.3 mm)

#### OPTIONAL ACCESSORY



0.5 in. VHB Tape





For mounting IP20 RibbonLyte

Flat Mounting Clip

Part Number: RBMNTSIL

Note: RibbonLyte comes with an adhesive backing, but Acolyte recommends using VHB Tape for extra support in surface mounted applications.

#### USAGE GUIDELINES

- IP65 and IP68 RibbonLyte cannot be cut in the field. All custom cuts and connections for these models must be performed at the factory to ensure waterproofing standards are met. Any modification of the waterproofing will result in a void warranty.
- When installing this product, consider the surface temperature of the material where it will be mounted. Many building surfaces which are exposed to direct sunlight exceed the 70° C / 158° F maximum for which our product is rated. High-risk locations like this should be avoided.
- IP20 RibbonLyte products are for indoor use in dry areas. IP65 RibbonLyte products can be used in indoor dry/damp locations such as bathrooms and kitchens. IP68 RibbonLyte products can be used in wet, outdoor locations around pools and spa tubs, but our products are not intended to be submerged in pools and fountains and do not carry UL676 certification to do so.
- Please refer to the RibbonLyte Proper Usage Guide in our Application Guide for more information. Available for download at AcolyteLED.com.
- This product is compatible with a wide variety of control products including the entire line of Lutron dimming systems.
- For use with Acolyte drivers, 0-10V dimming modules and interface controllers (DMXINF models).
- Use with non-Acolyte supplied drivers is not supported or warrantied.
- Due to the nature of RibbonLyte products, cuttable lengths are generally longer or shorter than the customer requested length. Unless specified, RibbonLyte is factory cut at the shorter cuttable point.
- We reserve the right to make changes to product lineup, specifications, design and finishes at any time without notice.

Acolyte does not warrant or represent that the information is free from errors or omission. The information may change without notice and Acolyte is not in any way liable for the accuracy of any information printed and stored or in any way interpreted or used.



## CHANNEL COMPATIBILITY / CHANNEL OPTIONS

IP20

 $\checkmark$ 

 $\checkmark$ 

1

1

 $\checkmark$ 

1

1

 $\checkmark$ 

 $\checkmark$ 

 $\checkmark$ 

1

1  $\checkmark$ 

 $\checkmark$ 

1  $\checkmark$ 

 $\checkmark$ 

 $\checkmark$ 

 $\checkmark$ 

1

 $\checkmark$ 

1

 $\checkmark$ 

 $\checkmark$ 

 $\checkmark$  $\checkmark$ 

 $\checkmark$  $\checkmark$ 

1

CHANNEL

AC1

AC2

AC3

AC4 AC5

AR1

AR3

AR8 AR10 **AR16** 

**AR20** AR25

AR30

AR33 AS1

AS2

AS3

AS6 AS10 AS12

AS13

AS16 AS20G AS23 AS30

AS53

AT4

AT5

AW12

AW14

AW38

ROUND12

B1 B2

SC3 SC4

SC5

WH35



W: 0.68 in. / 17.2 mm H: 0.34 in. / 8.7 mm Inside: 0.57 in. / 14.6 mm



AS13 / round milky W: 1.31 in. / 33.4 mm H: 1.29 in. / 32.7 mm





**AT5** W: 0.77 in. / 19.6 mm H: 0.74 in. / 18.8 mm Inside W: 0.66 in. / 16.8 mm 77 in. / 19.6 mm 4 in. / 18.8 mm W: 0.66 in. / 16.8 mm

CORNER CHANNELS



RECESSED CHANNELS

AR1

W: 0.9 in. / 22.9 mm H: 0.31 in. / 7.87 mm Inside W: 0.49 in. / 12.5 mm



AR3

W: 1.2 in. / 30.5 mm H: 0.39 in. / 9.9 mm Inside W: 0.81 in. / 20.6 mm



AR16

W: 1.1 in. / 28 mm H: 0.73 in. / 18.6 mm Inside W: 0.65 in. / 16.4 mr Inside H: 0.64 in. / 16.2 mm



W: 0.91 in. / 23 mm H: 2.17 in. / 55 mm Inside W: 0.56 in. / 14.2 mm Inside H: 0.22 in. / 5.5 mm



AR20

W: 1.18 in. / 30 mm H: 0.8 in. / 20.4 mm Inside W/H: 0.83 in. / 21 mm Inside H: 0.73 in. / 18.5 mm





AR25

W: 1.75 in. / 44.4 mm H: 0.94 in. / 24 mm Inside W: 1.22 in. / 31 mm Inside H: 0.91 in. / 23 mm





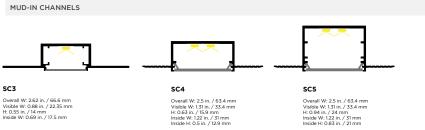


AR30

W: 1.75 in. / 44.4 mm H: 0.55 in. / 14 mm Inside W: 1.22 in. / 31 mm Inside H: 0.51 in. / 13 mm



W: 0.98 in. / 24.9 mm H: 1.31 in. / 33.4 mm Inside W: 0.58 in. / 14.8 mm Inside H: 0.63 in. / 16 mm



### DISCLAIMER

When installing this product take into account the surface temperature of the material this product is mounted to. Many building surfaces which are exposed to direct sunlight exceed the 70°C/158°F maximum that our product is rated for. High risk locations like this should be avoided.

Our IP68 product is not intended to be submerged in pools and fountains and does not carry UL676 certification to do so.

Acolyte | Architectural Lighting Solutions

Acolyte is a quality division of GENLED Brands™ | www.AcolyteLED.com | Page 3

AS13 / square milky

AS2

W: 0.7 in. / 17.8 mm H: 0.6 in. / 15.2 mm Inside: 0.49 in. / 12.5 mm

AS23 W: 0.91 in. / 23 mm H: 0.99 in. / 25.1 mm Inside W: 0.83 in. / 21 mm Inside H: 0.72 in. / 18.2 mm

AS3

W: 0.93 in. / 23.6 mm H: 0.42 in. / 10.7 mm Inside: 0.81 in. / 20.6 mm

AW12

AW38 W: 1.5 in. / 38 mm H: 1.31 in. / 33.4 mm Inside W: 1.22 in. / 31 mm Inside H: 1.17 in. / 29.8 mm

AS23 / square milky

W: 0.91 in. / 23 mm H: 1.59 in. / 40.5 mm Inside W: 0.83 in. / 21 mm Inside H: 1.32 in. / 33.4 mm

AS6

W: 0.89 in. / 22.5 mm H: 0.62 in. / 15.7 mm Inside: 0.71 in. / 18 mm

R1

AS12

AS30

W/H: 1.31 in. / 33.4 mm H: 1.17 in. / 29.6 mm

Inside W: 1.17 in. / 29.8 mm Inside H: 0.93 in. / 23.6 mm

19.2 r

W: 0.47 in. / 12 mm

W: 0.77 in / 19.6 mm H: 0.26 in / 6.5 mm Inside W: 0.69 in / 17.6 mm



W: 0.79 in. / 20 mm H: 0.24 in. / 12.1 mm Inside W: 0.46 in. / 11.6 mm Inside H: 0.17 in. / 4.3 mm

W: 1.37 in. / 35 mm H: 1.47 in. / 37.5 mm Inside: 1.23 in. / 31.2 mm

AS16

/ 18.8 mn

ide W: 0.65 in. / 16.4 mm ide H: 0.63 in. / 16 mm

**WH35** 



ROUND12

W: 0.79 in. / 20 n H: 0.67 in. / 17 mr

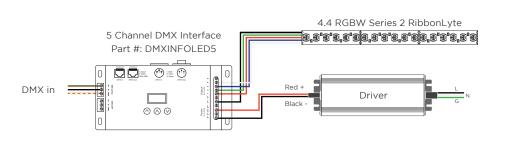
H: 0.67 in. / 17 mm Inside W: 0.41 in. / 10.4 mm Inside H: 0.39 in. / 10 mm



# 4.4 RGBW SERIES 2 RIBBONLYTE

## WIRING DIAGRAMS





WIRE COLORS PER RIBBONLYTE COLOR

### RGBW

Black (+) Positive Green Wire (-) goes to Green Channel Red Wire (-) goes to Red Channel Blue Wire (-) goes to Blue Channel White Wire (-) goes to White Channel