

Date Project

Notes

12.0 STATIC WHITE DOUBLE ROW RIBBONLYTE

This LED tape is twice as nice! Static White Double Row RibbonLyte provides powerful 90+ CRI light output for our widest channels. Doubling the number of diodes helps light blend for superior dot-free solutions. Design custom channel fixtures with our aluminum extrusions and any of 9 dimmable Static White CCTs.

- Static White (1800K-6000K)
- 136 LEDs/ft (448 LEDs/m)
- 0.7 in. (17.9 mm) cut lengths
- IP20 for interior use
- · Provides premium blending for consistent output

Applications:

Commercial Entertainment Healthcare Hospitality Museums Residential Retail






 ϵ

RoHS

IP20







ORDERING GUIDE

Category	CRI	Ribbon Type & IP Rating	Wattage & Color	
RB	90	SWDR20		
RB - RibbonLyte	90 - 90+ CRI Static White	SWDR20 - Static White Double Row IP20	12.018 - 12.0 W/ft 1800K	12.030 - 12.0 W/ft 3000K
			12.020 - 12.0 W/ft 2000K	12.035 - 12.0 W/ft 3500K
			12.022 - 12.0 W/ft 2200K	12.040 - 12.0 W/ft 4000K
			12.024 - 12.0 W/ft 2400K	12.060 -12.0 W/ft 6000K
			12.027 - 12.0 W/ft 2700K	

CONNECTION OPTIONS



0000

Standard cable length if not specified:

0000

- ${f 1.}$ 12 in. cable with bare wire (custom length up to 20 feet)
- 2. Standard 12 in. cable with IP67 connectors (custom length up to 10 feet)
- 3. Daisy chain with 3 in. cable between runs (custom length up to 36 in.)
- $\textbf{4.} \ 3 \ \text{in. cable between IP67 connector and RibbonLyte (custom length up to 18 in.)}$
- 5. Standard 12 in. cable with bare wire (custom length up to 10 feet)

AVAILABLE COLOR TEMPERATURES





SPECIFICATIONS / DIAGRAM / USAGE GUIDELINES

	12.0 STATIC WHITE DOUBLE ROW RIBBONLYTE								
Operating Voltage					24 V				
Power Consumption				12.0) W/ft (39.4 W/r	m)			
Current (mA)				500	mA/ft (1640 mA	/m)			
LED Pitch				136 L	EDs/ft (448 LED	s/m)			
Protection Rating					IP20				
Dimming/Control				MLV /	0-10 Volt / ELV /	/ DALI			
Operating Temperature				-22° F to	140° F (-30° C to	o 60° C)			
Colors Temperatures	1800K	1800K 2000K 2200K 2400K 2700K 3000K 3500K 4000K 6000K						6000K	
MacAdam's Ellipses (SDCM)	2-Step Binning								
Lumens	832.5 lm/ft (2731.4 lm/m)	982.9 lm/ft (3225 lm/m)	1073.2 lm/ft (3521.1 lm/m)	1103.3 lm/ft (3619.9 lm/m)	1243.7 lm/ft (4080.6 lm/m)	1344 lm/ft (4409.7 lm/m)	1354 lm/ft (4442.6 lm/m)	1344 lm/ft (4409.7 lm/m)	1303.9 lm/ft (4278 lm/m)
Binning Tolerance	+/- 100K								
LED Beam Angle	120°								
Lamp Life	50,000 Hrs								
Cuttable Length	0.7 in (17.9 mm)								
CRI - All Color Temp.	90+ CRI								
Lumens/Watt	69 lm/W	82 lm/W	89 lm/W	92 lm/W	104 lm/W	112 lm/W	113 lm/W	112 lm/W	109 lm/W
Constant Voltage	✓								
Certifications	UL 2108 Issued: 2016/06/17 Ed: 1 Rev: 2021/10/16 Low Voltage Lighting Systems. CSA C22.2 No. 250.0, General Requirements for Luminaires. ROHS compliant.								
Warranty	6 years								

24V DIMENSIONS	Top View	Side View	Dimensions
0			Width 0.94 in (24 mm)
IP20			Max Length 26 ft 3 in. (8 m) Height 0.06 in (1.45 mm)
	CUTTABLE EVERY: 0.7 in (17.9 mm)		

OPTIONAL ACCESSORY

1 in. VHB Tape



Provides superior holding power in surface mounted applications Part Number: VHBTAPE1.0BK

Note: RibbonLyte comes with an adhesive backing, but Acolyte recommends using VHB Tape for extra support in surface mounted applications.

USAGE GUIDELINES

- IP65 and IP68 RibbonLyte cannot be cut in the field. All custom cuts and connections for these models must be performed at the factory to ensure waterproofing standards are met. Any modification of the waterproofing will result in a void warranty.
- When installing this product, consider the surface temperature of the material where it will be mounted. Many building surfaces which are exposed to direct sunlight exceed the 70° C / 158° F maximum for which our product is rated. High-risk locations like this should be avoided.
- IP20 RibbonLyte products are for indoor use in dry areas. IP65 RibbonLyte products can be used in indoor dry/damp locations such as bathrooms and kitchens. IP68 RibbonLyte products can be used in wet, outdoor locations around pools and spa tubs, but our products are not intended to be submerged in pools and fountains and do not carry UL676 certification to do so.
- Please refer to the RibbonLyte Proper Usage Guide in our Application Guide for more information. Available for download at AcolyteLED.com.
- This product is compatible with a wide variety of control products including the entire line of Lutron dimming systems.
- For use with Acolyte drivers, 0-10V dimming modules and interface controllers (DMXINF models). Use with non-Acolyte supplied drivers is not supported or warrantied.
- · Due to the nature of RibbonLyte products, cuttable lengths are generally longer or shorter than the customer requested length. Unless specified, RibbonLyte is factory cut at the shorter cuttable point.
- · We reserve the right to make changes to product lineup, specifications, design and finishes at any time without notice.

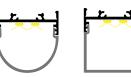
Acolyte does not warrant or represent that the information is free from errors or omission. The information may change without notice and Acolyte is not in any way liable for the accuracy of any information printed and stored or in any way interpreted or used.



CHANNEL COMPATIBILITY / CHANNEL OPTIONS


CHANNEL IP20 AC1 AC2 AC3 AC4 AC5 AR1 AR3 AR10 AR16 AR20 AR25 AR30 AR31 AS1 AS2 AS3 AS6 AS10 AS13 AS6 AS10 AS13 AS16 AS20G AS23 AS30 AS53 AT4 AT5 AW12 AW14 AW38 B1 SC3 SC4 CC5 WH35		
AC2 AC3 AC4 AC5 AR1 AR3 AR10 AR16 AR20 AR25 AR30 AR33 AS1 AS2 AS3 AS6 AS10 AS13 AS16 AS20G AS23 AS30 AS53 AT4 AT5 AW12 AW14 AW38 B1 SC3 SC4 SC5 ✓	CHANNEL	IP20
AC3 AC4 AC5 AR1 AR3 AR10 AR16 AR20 AR25 AR30 AR33 AS1 AS2 AS3 AS6 AS10 AS13 AS16 AS20G AS23 AS30 AS53 AT4 AT5 AW12 AW14 AW38 B1 SC3 SC4 SC5 ✓	AC1	
AC4 AC5 AR1 AR3 AR10 AR16 AR20 AR25 AR30 AR33 AS1 AS2 AS3 AS6 AS10 AS13 AS16 AS20G AS23 AS30 AS53 AT4 AT5 AW12 AW14 AW38 B1 SC3 SC4 SC5 ✓	AC2	
AC5 AR1 AR3 AR10 AR16 AR20 AR25 AR30 AR33 AS1 AS2 AS3 AS6 AS10 AS13 AS16 AS20G AS23 AS30 AS53 AT4 AT5 AW12 AW14 AW38 B1 SC3 SC4 SC5 ✓	AC3	
ARI AR3 AR10 AR16 AR20 AR25 AR30 AR33 AS1 AS2 AS3 AS6 AS10 AS13 AS16 AS20G AS23 AS30 AS53 AT4 AT5 AW12 AW14 AW38 B1 SC3 SC4 SC5 ✓	AC4	
AR3 AR10 AR16 AR20 AR25 AR30 AR33 AS1 AS1 AS2 AS3 AS6 AS10 AS13 AS16 AS20G AS23 AS30 AS53 AT4 AT5 AW12 AW14 AW38 B1 SC3 SC4 SC5 ✓	AC5	
ARIO ARIO ARI6 AR20 AR25 AR30 AR33 AS1 AS2 AS3 AS6 AS10 AS13 AS16 AS20G AS23 AS30 AS53 AT4 AT5 AW12 AW14 AW38 B1 SC3 SC4 SC5	AR1	
AR16 AR20 AR25 AR30 AR33 AS1 AS1 AS2 AS3 AS6 AS10 AS13 AS16 AS20G AS23 AS30 AS53 AT4 AT5 AW12 AW14 AW38 B1 SC3 SC4 SC5	AR3	
AR20 AR25 AR30 AR33 AS1 AS2 AS3 AS6 AS10 AS13 AS16 AS20G AS23 AS30 AS53 AT4 AT5 AW12 AW14 AW38 B1 SC3 SC4 SC5	AR10	
AR25		
AR30	AR20	
AR33		✓
AS1 AS2 AS3 AS6 AS10 AS13 AS16 AS20G AS23 AS30 AS53 AT4 AT5 AW12 AW14 AW38 B1 SC3 SC4 SC5	AR30	
AS2 AS3 AS6 AS10 AS13 AS16 AS20G AS23 AS30 AS53 AT4 AT5 AW12 AW14 AW38 B1 SC3 SC4 SC5	AR33	/
A53 A56 A510 A510 A513 A516 A520G A523 A530 A553 A74 AT5 AW12 AW14 AW38 B1 SC3 SC4 SC5	AS1	
AS6 AS10 AS13 AS16 AS20G AS23 AS30 AS53 AT4 AT5 AW12 AW14 AW38 B1 SC3 SC4 SC5	AS2	
AS10 AS13 AS16 AS20G AS23 AS30 AS53 AT4 AT5 AW12 AW14 AW38 B1 SC3 SC4 SC5	AS3	
AS13	AS6	
AS16 AS20G AS23 AS30 AS53 AT4 AT5 AW12 AW14 AW38 B1 SC3 SC4 SC5	AS10	
AS20G AS23 AS30 AS53 AT4 AT5 AW12 AW14 AW38 B1 SC3 SC4 SC5	AS13	/
AS23 AS30 AS53 AT4 AT5 AW12 AW14 AW38 B1 SC3 SC4 SC5	AS16	
AS30	AS20G	
AS53	AS23	
AT4 AT5 AW12 AW14 AW38 B1 SC3 SC4 SC5	AS30	/
AT5 AW12 AW14 AW38 B1 SC3 SC4 SC5	AS53	/
AW12 AW14 AW38 B1 SC3 SC4 V	AT4	
AW14 AW38 B1 SC3 SC4 V SC5 V	AT5	
AW38	AW12	
B1 SC3 SC4 ✓ SC5 ✓	AW14	
SC3 SC4 V SC5 V	AW38	✓
SC4	= -	
SC5 ✓	SC3	
	SC4	/
WH35	SC5	✓
	WH35	/

SURFACE CHANNELS













AS13 / round milky

W: 1.31 in. / 33.4 mm H: 1.29 in. / 32.7 mm Inside W: 1.22 in. / 31 mm Inside H: 1 in. / 25.3 mm

AS13 / square milky

W: 1.31 in. / 33.4 mm H: 1.37 in. / 34.8 mm Inside W: 1.22 in. / 31 mm Inside H: 1.07 in. / 27.3 mm

W/H: 1.31 in. / 33.4 mm H: 1.17 in. / 29.6 mm Inside W: 1.17 in. / 29.8 mm Inside H: 0.93 in. / 23.6 mm

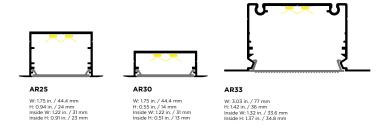
AS53

W: 2.09 in. / 53 mm H: 2.09 in. / 53 mm Inside W: 1.32 in. / 33.6 mm Inside H: 2 in. / 51 mm

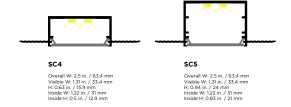
WH35

W: 1.37 in. / 35 mm H: 1.47 in. / 37.5 mm Inside: 1.23 in. / 31.2 mm

RECESSED CHANNELS



MUD-IN CHANNELS

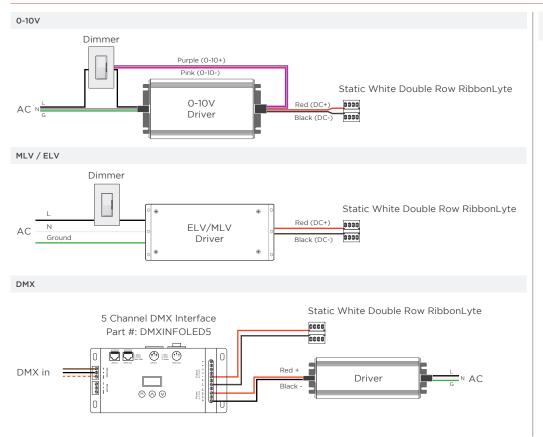


DISCLAIMER

When installing this product take into account the surface temperature of the material this product is mounted to. Many building surfaces which are exposed to direct sunlight exceed the 140 °F (60 °C) maximum that our product is rated for. High risk locations like this should be avoided.



WIRING DIAGRAMS



WIRE COLORS PER RIBBONLYTE COLOR

STATIC WHITE DOUBLE ROW RIBBONLYTE Red Wire (+) Positive Black Wire (-) Negative

ACTUAL POWER CONSUMPTION

Length (ft)	Length (m)	Actual Power Consumed (W)	Average Wattage (W/ft)	Average Wattage (W/m)	Actual Current Drawn (A)
5	1.52	58.54	11.71	38.40	2.439
10	3.05	113.08	11.31	37.09	4.712
15	4.57	159.69	10.65	34.92	6.654
20	6.10	194.82	9.74	31.95	8.118
25	7.62	216.85	8.67	28.45	9.035
26.25	8.00	220.87	8.41	27.60	9.203

NOTE: Quotes use nominal values. We highly recommend using nominal wattages for all customer calculations. Allow for a 15% buffer (10% driver, 5% fixture) in these calculations as performance may vary. Acolyte is not liable for product performance if these tables are used instead of nominal values when orders are placed.