

6.0 VARIABLE WHITE DOUBLE ROW RIBBONLYTE

This LED tape is twice as nice! Variable White Double Row RibbonLyte provides powerful light output for our widest channels. Doubling the number of diodes helps light blend for superior dotfree solutions. Design custom channel fixtures with our aluminum extrusions and Variable White Double Row RibbonLyte that lets you tune your light for brightness and CCT!

- Variable White (2000K-6500K)
- 84 LEDs/ft (280 LEDs/m)
- 1.97 in. (50 mm) cut lengths
- IP20 for interior use
- Provides premium blending for consistent color and brightness
- 6.0 W/ft (19.7 W/m)
- All on: 42 lm/W
- All on: 250.2 lm/ft (820.66 lm/m)

### Applications:

Commercial Entertainment Healthcare

Residential Hospitality Retail Museums **Public Spaces** 

c(UL)us





### **ORDERING GUIDE**

(E

Category	CRI	Ribbon Type & IP Rating	Wattage + Color
RB	0	VWDR20	6.0VW
RB - Ribbonlyte	0 - Color Changing	VWDR20 - VW Double Row IP20	6.0VW - 6.0 W/ft (19.7 W/m) Variable White

# CONNECTION OPTIONS

1. End Feed Bare Wire Connection (Default Option) 2. IP67 Connector Input 



5. Bare Wire on Both Ends 

3. Soldered Daisy Chain

_							-						
10	ן מ	Ш	Ш	Ш	Ш	Ш		Ш	ш	Ш	Ш	Ш	Ш
Γ	D								Π				

4. Daisy Chain with IP67 Connectors

Ш		Ш	Π	Ш	Ш	_	-	"m	m			_	۵	Ш	Ш	Ħ	Ш	Ш
						>	11:			-	1.10	$\in$						
Ξ	Ш	Ш		Ш	Ш									Ш		Ш	Ш	Ш

### Standard cable length if not specified:

1. 12 in. cable with bare wire (custom length up to 20 feet)

2. Standard 12 in. cable with IP67 connectors (custom length up to 10 feet)

3. Daisy chain with 3 in. cable between runs (custom length up to 36 in.)

4. 3 in. cable between IP67 connector and RibbonLyte (custom length up to 18 in.)

5. Standard 12 in. cable with bare wire (custom length up to 10 feet)

# AVAILABLE COLOR TEMPERATURES



Notes

Date





# SPECIFICATIONS / DIAGRAM / USAGE GUIDELINES

	6.	0 VARIABLE WHITE DOUBLE ROW RIBBONLY	E							
Operating Voltage		24 V								
Color Temperature	2000K - 6500K									
	Warm White (2000K)	Cool White (6500K)	All On							
Power Consumption	3 W/ft (9.84 W/m)	3 W/ft (9.84 W/m)	6 W/ft (19.7 W/m)							
Lumens	121 lm/ft (396.88 lm/m)	142 lm/ft (465.76 lm/m)	250.2 lm/ft (820.66 lm/m)							
Efficacy	40 lm/W	47 lm/W	42 lm/W							
Current (mA)		250 mA/ft (820 lm/m)								
LED Pitch		84 LEDs/ft (280 LEDs/m)								
Protection Rating	IP20									
Dimming/Control	DMX / 0-10V with Dimming Module									
Operating Temperature	-22° F to 140° F (-30° C to 60° C)									
MacAdam Ellipses (SDCM)	2-Step Binning									
Binning Tolerance	+/- 100K									
LED Beam Angle		120°								
Lamp Life		43,000 hrs L70 @ 131° F (55° C)								
Cuttable Length		1.97 in. (50mm)								
Constant Voltage		$\checkmark$								
Cable Length		12 in (30.5 cm)								
Certifications	UL 2108 Issued: 2016/06/17 Ed: 1 Rev: 2021/10/16 Low Voltage Lighting Systems. CSA C22.2 No. 250.0, General Requirements for Luminaires. ROHS compliant. CE									



### OPTIONAL ACCESSORY

0-10V Dimmable 90W VW/WD Driver

Part Number: DRVRFWDVW2490120



1 in. VHB Tape\*\*

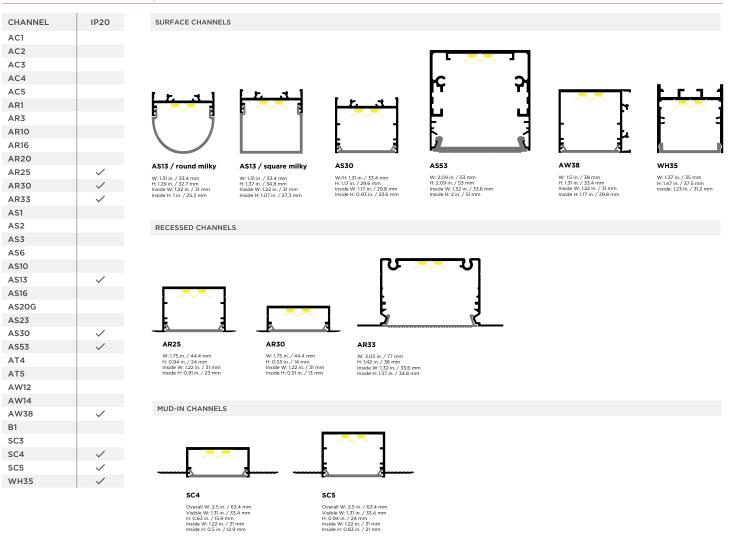
Provides superior holding power in surface mounted applications Part Number: VHBTAPE1.0BK

**EXAMPLE:** When calculating supported loads with this module and 6.0 Variable White RibbonLyte (6.0 W/ft), you can divide the module's total rated power of 96W by half of the RibbonLyte's wattage per foot to get the total length supported. 96 / 3 = 32 ft of RibbonLyte.

\*\* RibbonLyte comes with an adhesive backing, but Acolyte recommends using VHB Tape for extra support in surface mounted applications.



## CHANNEL COMPATIBILITY / CHANNEL OPTIONS



#### USAGE GUIDELINES

- IP65 and IP68 RibbonLyte cannot be cut in the field. All custom cuts and connections for these models must be performed at the factory to ensure waterproofing standards are met. Any modification of the waterproofing will result in a void warranty.
- When installing this product, consider the surface temperature of the material where it will be mounted. Many building surfaces which are exposed to direct sunlight exceed the 70° C / 158° F maximum for which our product is rated. High-risk locations like this should be avoided.
- IP20 RibbonLyte products are for indoor use in dry areas. IP65 RibbonLyte products can be used in indoor dry/damp locations such as bathrooms and kitchens. IP68 RibbonLyte products can be used in wet, outdoor locations around pools and spa tubs, but our products are not intended to be submerged in pools and fountains and do not
- carry UL676 certification to do so.
- Please refer to the RibbonLyte Proper Usage Guide in our Application Guide for more information. Available for download at AcolyteLED.com.
- This product is compatible with a wide variety of control products including the entire line of Lutron dimming systems.
- For use with Acolyte drivers, 0-10V dimming modules and interface controllers (DMXINF models).
- Use with non-Acolyte supplied drivers is not supported or warrantied.
- Due to the nature of RibbonLyte products, cuttable lengths are generally longer or shorter than the customer requested length. Unless specified, RibbonLyte is factory cut at the shorter cuttable point.
- We reserve the right to make changes to product lineup, specifications, design and finishes at any time without notice.

Acolyte does not warrant or represent that the information is free from errors or omission. The information may change without notice and Acolyte is not in any way liable for the accuracy of any information printed and stored or in any way interpreted or used.

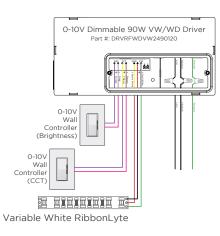
#### DISCLAIMER

When installing this product take into account the surface temperature of the material this product is mounted to. Many building surfaces which are exposed to direct sunlight exceed the 140 °F (60 °C) maximum that our product is rated for. High risk locations like this should be avoided.

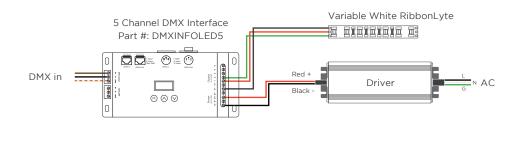


# WIRING DIAGRAMS

## 2-CHANNEL VARIABLE WHITE DIMMING



DMX WIRING DIAGRAM - COMPATIBLE WITH ALL MODELS OF VARIABLE WHITE RIBBONLYTE



## ACTUAL POWER CONSUMPTION

Length (ft)	Length (m)	Actual Power Consumed (W)	Average Wattage (W/ft)	Average Wattage (W/m)	Actual Current Drawn (A)
5	1.52	29.12	5.82	19.10	1.213
10	3.05	57.88	5.79	18.98	2.412
15	4.57	85.91	5.73	18.79	3.580
20	6.10	112.86	5.64	18.51	4.703
25	7.62	138.40	5.54	18.16	5.767
30	9.15	162.20	5.41	17.73	6.758
35	10.67	188.06	5.37	17.62	7.836
40	12.20	207.02	5.18	16.98	8.626
45	13.72	223.40	4.96	16.28	9.308
45.9	13.99	226.34	4.93	16.17	9.431

# VARIABLE WHITE

Black Wire (+) Positive Red Wire (-) Warm Channel Green Wire (-) Cool Channel