

Date

Project

Notes

NEON360

Neon360 is a bendable LED neon tube with a round profile that provides uniform light distribution. With a one-inch (0.91 in./23 mm) diameter, the striking 24V Neon360 is available in 5 dimmable Static White CCTs (2400K-4000K). Neon360 offers flexible design with a bending diameter of 4.72 in. (120 mm) and cut lengths of less than 2 in. (50 mm). Choose from several unique mounting options for creative light displays.

- Fully illuminated flexible round LED neon
- 0.91 in. (23 mm) diameter
- 5 Static White CCTs (2400K-4000K)
- Min. bending diameter: 4.72 in. (120 mm)
- 4.8 W/ft (16 W/m), cuttable every 1.4 in. (35.71 mm)
- 389.9 lm/ft (1278.9 lm/m) @ 4000K

(UL) (E RoHS IK08 IP65 LM80

AVAILABLE COLORS AND COLOR TEMPERATURES



3500K 4000K

ORDERING GUIDE






Category	Wattage & Color	Power Feed Direction	
NL360			
NL360 - Neon360	4.824 - 4.8 W/ft 2400K 4.835 - 4.8 W/ft 3500K	E - End Feed	
	4.827 - 4.8 W/ft 2700K 4.840 - 4.8 W/ft 4000K	S - Side Feed	
	4.830 - 4.8 W/ft 3000K		
ACCESSORIES			
1. Mounting Clip Part #: NL360MC	5. Ceiling Mounting Kit Part #: NL360CMNT	9. Horizontal Suspended Mounting Kit with Clear Rigid Tul Part #: NL360HSUSPC	
2. Mounting Channel Part #: NL360CH	6. Ceiling Mounting Kit with Clear Rigid Tube Part #: NL360CMNTPC	10. Horizontal Suspended Mounting Kit with Mounting Ch Part #: NL360HSUSCH Add appropriate number of non-feed channel sections for fix longer than 6.74 in. (2 m) Part #: NL360HSUSCHNF	
3. End Cap Part #: NL360CAP	7. Vertical Suspended Mounting Kit Part #: NL360VMNT		
4. Coupler Kit Part #: NL360COUP	8. Vertical Suspended Mounting Kit with Clear Rigid Tube Part #: NL360VMNTPC	11. Mounting Ring Kit with Steel Cable Part #: NL360HOOK (Canopy Kit not included)	

12. Canopy Kit Part #: NL360CANOPY

NOTE: Standard suspension cables are 39.37 in. (1 m) long. Order custom suspension cables up to 16 ft 4.85 in. (5 m) or longer.

DIMENSIONS



Acolyte | Architectural Lighting Solutions

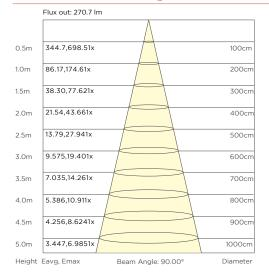
Acolyte is a quality division of GENLED Brands™ | www.AcolyteLED.com | Page 1



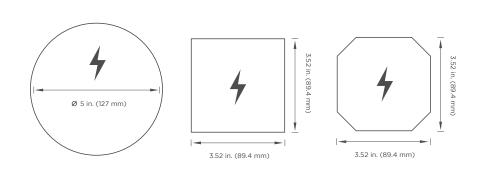
SPECIFICATIONS

SPECIFICATIONS	NEON360				
Operating Voltage	24 V				
Power Consumption	4.8 W/ft (16 W/m)				
Beam Angle	360°				
Protection Rating	IP65				
Dimming	MLV / 0-10V / ELV / DALI / DMX				
Operating Temperature	-4° F to 140° F (-20° C to 60° C)				
Color Temperatures	2400K	2700K	3000K	3500K	4000K
Lumens	298.1 lm/ft (978 lm/m)	352.3 lm/ft (1155.9 lm/m)	378.2 lm/ft (1240.9 lm/m)	388.8 lm/ft (1275.7 lm/m)	389.8 lm/ft (1278.9 lm/m)
Efficacy	62.1 lm/W	73.4 lm/W	78.8 lm/W	81 lm/W	81.2 lm/W
Lamp Life	50,000 Hours				
Length	Up to 16 ft 4. in. (5 m)				
Cuttable Length	1.4 in. (35.71 mm) NOT FIELD CUTTABLE				
Minimum Bending Diameter	4.72 in. (120 mm)				
Suspension Cable Length	Standard suspension cables are 39.37 in. (1 m) long. Order custom suspension cables up to 16 ft 4.85 in. (5 m) or longer.				
CRI (Static White)	80+ CRI				

AVERAGE ILLUMINANCE @ 4000K



JUNCTION BOX MAXIMUM DIMENSIONS FOR CANOPY COVERING





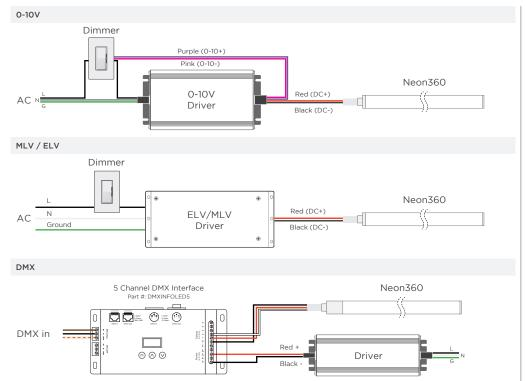
ACCESSORIES

Mounting Clip	Mounting Channel	End Cap	Coupler Kit
it is			3.
Part #: NL360MC	Part #: NL360CH	Part #: NL360CAP	Part #: NL360COUP
Ceiling Mounting Kit	Ceiling Mounting Kit with Clear Rigid Tube*	Vertical Suspended Mounting Kit	Vertical Suspended Mounting Kit with Clear Rigid Tube*
T	P	~~	-
80			
	(j)	10	11
Part #: NL360CMNT	Part #: NL360CMNTPC	Part #: NL360VMNT	Part #: NL360VMNTPC
	* Clear Rigid Tube is to keep Neon360 in a straight line and is not bendable, and the max length is 78.7 in. (2 m).		* Clear Rigid Tube is to keep Neon360 ir a straight line and is not bendable, and the max length is 78.7 in. (2 m).
Horizontal Suspended Mounting Kit with Clear Rigid Tube*	Horizontal Suspended Mounting Kit with Mounting Channel	Mounting Ring Kit with Steel Cabl	e** Canopy Kit
Part #: NL360HSUSPC	Part #: NL360HSUSCH	Part #: NL360HOOK	Part #: NL360CANOPY
* Clear Rigid Tube is to keep Neon360 in a straight line and is not bendable, and the max length is 78.7 in. (2 m).	NOTE: Neon360 fixtures can run up to (5 m) long. Each section of mounting cl is a maximum of 6 ft 6.74 in. (2 m). Cha sections are pre-cut and pre-assembled complete fixtures longer than 6.74 in. (2 add the appropriate number of extra no channel sections to reach desired lengt Non-feed Part #: NL360HSUSCHNF	nannel I. For 2 m), ** To maintain a horizontal fixture ring suspension points should be	

NOTE: Standard suspension cables are 39.37 in. (1 m) long. Order custom suspension cables up to 16 ft 4.85 in. (5 m) or longer.



WIRING DIAGRAMS



WIRE COLORS PER RIBBONLYTE COLOR

STATIC WHITE Red Wire (+) Positive Black Wire (-) Negative

USAGE GUIDELINES

- Neon360 cannot be cut in the field. All custom cuts and connections for these models must be performed at the factory to ensure waterproofing standards are met. Any
 modification of the waterproofing will result in a voided warranty.
- When installing this product take into account the surface temperature of the material this product is mounted to. Many building surfaces which are exposed to direct sunlight exceed the 60° C/140° F maximum that our product is rated for. High-risk locations like this should be avoided.
- This product is not intended to be submerged in pools and fountains and does not carry UL 676 certification to do so.
 Compatible with a wide variety of control products including the entire line of Lutron dimming systems.
- For use with Acolyte drivers, triac dimming modules, and 0-10 modules.
- Use with non-Acolyte drivers, inde driving modules, and o to
- Due to the cuttable points inside, this product's cuttable lengths are generally longer or shorter than the customer requested length. Unless specified, this product is factory cut at the shorter cuttable point
- This product can be used in wet, outdoor locations around swimming pools and spa tubs, but not submerged in swimming pools and spa tubs.
- We reserve the right to make changes to product lineup, specifications, design and finishes at any time without notice.

Acolyte does not warrant or represent that this information is free from errors or omission. The information may change without notice and Acolyte is not in any way liable for the accuracy of any information printed and stored or in any way interpreted or used.