

Date

Project

Notes

### OPTX RIBBONLYTE

OptX RibbonLyte is a flexible wall washing or grazing solution that doesn't require a channel fixture. Available in four Static White CCTs (2700-4000K), our 24V OptX RibbonLyte offers the choice of symmetric 10° and 30° beam angles. It is rated IP67 for outdoor use. Mounting options include several types of mounting clips and channels.

- 5.8 W/ft (19 W/m)
- 2 beam angle options: 10°: 85 lm/W, 510 lm/ft (1672.8 lm/m) 30°: 100 lm/W, 600 lm/ft (1968 lm/m)
- 14 LEDs/ft (46 LEDs/m)
- 90+ CRI with an IP67 rating
- 11.8 in. (300 mm) minimum bending diameter
- 3-year warranty






Category	CRI	Ribbon Type	IP Rating	Wattage	Color Temperature	Beam Angle
RB	90	SWX	67	5.8		
<b>RB</b> - RibbonLyte	90 - 90+ CRI Static White	SWX - Static White OptX	<b>67</b> - IP67	<b>5.8</b> - 5.8 W/ft (19 W/m)	<b>27</b> - 2700K	<b>10</b> - 10°
					<b>30</b> - 3000K	<b>30</b> - 30°
					<b>35</b> - 3500K	
					<b>40</b> - 4000K	

#### **OPTIONAL ACCESSORIES** (more details on page 3)

1.) Strip Mounting Clip (1 per 1 ft /3 per 1 m) Part #: CHASXCLIPSV

- 2.) 0.67 in. VHB Tape Part #: VHBTAPE0.67BK
- 3.) Symmetric Aluminum Channel
  - Silver Channel Part #: CHASXSVA Black Channel Part #: CHASXBKA Clear Lens Part #: CHASXLENSC Symmetric Channel Mounting Clip (1 per 2 ft / 2 per 1 m) Part #: CHASXBCLIPSV Symmetric Channel Adjustable Mounting Clip (1 per 2 ft / 2 per 1 m) Part #: CHASXABCLIPSV Channel Coupler (for fixtures longer than 78.74 in. / 2 m) Part #: CHASXSTRBSV

# AVAILABLE COLOR TEMPERATURES



Acolyte | Architectural Lighting Solutions

# CONNECTION OPTION

End Feed Bare Wire Connection

CE

RoHS

**IP67** 

Standard cable length if not specified: 12 in. (304.8) mm cable with bare wire (custom length up to 20 ft / 6 m)

## ASSEMBLY OPTION

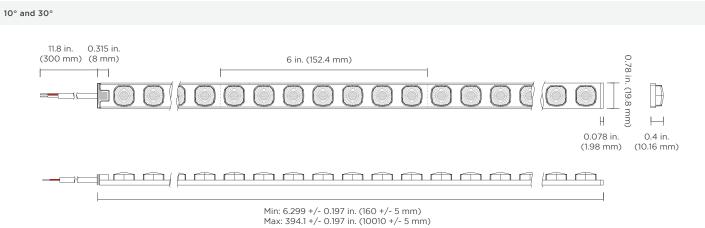
Factory Assembly Available for fixtures up to 78.74 in. (2 m) long



# SPECIFICATIONS

	OptX RibbonLyte				
Operating Voltage	24 V				
LED Pitch	14 LEDs/ft (46 LEDs/m)				
Protection Rating	IP67				
Dimming/Control	0-10 Volt / ELV / MLV / DMX / DALI				
Operating Temperature	-4° F to 131° F (-20° C to 55° C)				
Color Temperatures	2700K, 3000K, 3500K, 4000K				
Power Consumption	5.8 W/ft (19 W/m)				
Beam Angles	10°	30°			
Lumen Output	510 lm/ft (1672.8 lm/m)	600 lm/ft (1968 lm/m)			
Lumens/Watt	85 lm/W 100 lm/W				
MacAdam Ellipses (SDCM)	SDCM < 3				
Lamp Life	60,000 Hours				
Cuttable Length	6 in. (152 mm) Not Field Cuttable				
Max Run Length	32 ft (9.8 m)				
CRI	90+ CRI				
Bend Diameter	11.8 in. (300 mm)				
Certifications	UL, CE, RoHS				
Warranty	3 years				

### DIMENSIONS

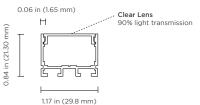




# ACCESSORIES





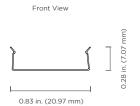


#### 0.67 in. VHB Tape (Part Number: VHBTAPE0.67BK)



Provides superior holding power in surface mounted applications. VHB Tape is NOT for use in channel applications.


# Strip Mounting Clip - Part Number: CHASXCLIPSV



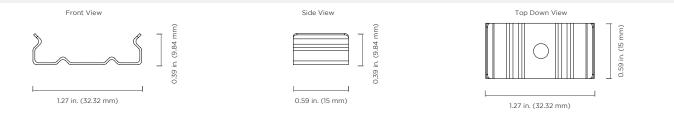
L	1
0.79 in. (20.04 mm)	

0.28 in. (7.07 mm)

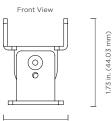
Side View



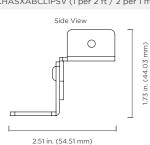
Symmetric Channel Mounting Clip - Part Number: CHASXBCLIPSV (1 per 2 ft / 2 per 1 m)



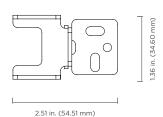
### Symmetric Channel Adjustable Mounting Clip - Part Number: CHASXABCLIPSV (1 per 2 ft / 2 per 1 m)



1.36 in. (34.60 mm)



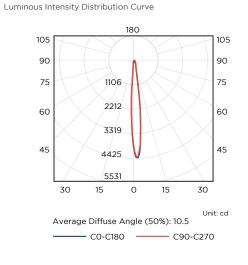
Top Down View





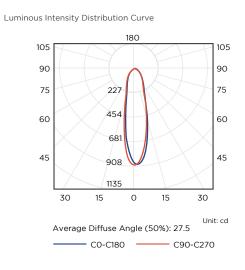
# BEAM ANGLE DIAGRAMS

### 10° at 3000K



Illuminance at a Distance	Dist (m)	Enadir (lx)	Dh/Dv B(m)	S_B (sq.m)	Eav_B(lx)
$\wedge$	1.0	4069.89	0.18/0.19	0.0	2833.11
	2.0	1017.47	0.36/0.37	0.1	708.28
	3.0	452.21	0.54/0.56	0.3	314.79
	4.0	254.37	0.73/0.75	0.5	177.07
	5.0	162.80	0.91/0.93	0.7	113.32
	6.0	113.05	1.09/1.12	1.0	78.70
	7.0	83.06	1.27/1.31	1.4	57.82
	8.0	63.59	1.45/1.49	1.8	44.27
	9.0	50.25	1.63/1.68	2.3	34.98
Dh	10.0	40.70	1.82/1.87	2.8	28.33
Dv Beam A	ngle (B): H10	0.4 V10.7	Field Angle (F): H21.4 V22.3		

#### 30° at 3000K

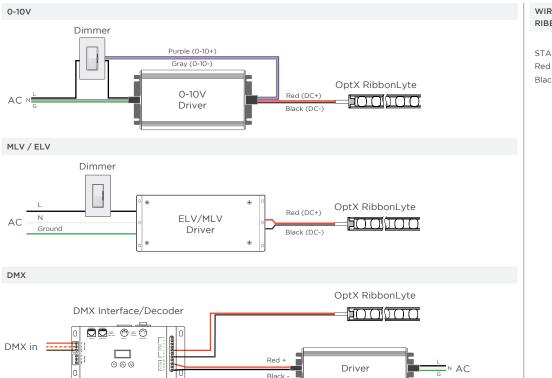


Illuminance at a Distance		Dist (m)	Enadir (lx)	Dh/Dv B(m)	S_B (sq.m)	Eav_B(lx)	
	$\wedge$		1.0	887.55	0.49/0.49	0.2	530.57
			2.0	221.89	0.98/0.98	0.8	132.64
			3.0	98.62	1.48/1.46	1.7	58.95
		4.0	55.47	1.97/1.95	3.0	33.16	
			5.0	35.50	2.46/2.44	4.7	21.22
			6.0	24.65	2.95/2.93	6.8	14.74
			7.0	18.11	3.45/3.42	9.2	10.83
			8.0	13.87	3.94/3.90	12.1	8.29
			9.0	10.96	4.43/4.39	15.3	6.55
Dh			10.0	8.88	4.92/4.88	18.8	5.31
		ngle (B): H27	.7 V27.4 F	Field Angle (F): H84.5 V85.7			



### **OPTX RIBBONLYTE**

## WIRING DIAGRAMS



#### WIRE COLORS PER RIBBONLYTE COLOR

STATIC WHITE Red Wire (+) Positive Black Wire (-) Negative

### POWER SUPPLY LOADING

Power Supply	Max Recommended Single Run			
Wattage	Feet	Meters		
60	9	2.7		
96	14.4	4.4		
150	22.5	6.9		
300	32	9.8		

#### USAGE GUIDELINES

- IP67 RibbonLyte are not field cuttable. All custom cuts and connections for these models must be performed at the factory to ensure waterproofing standards are met. Any modification of this on the field or by end user will result in a voided warranty.
- When installing this product take into account the surface temperature of the material this product is mounted to. Many building surfaces which are exposed to direct sunlight exceed the 55° C / 131° F maximum that our product is rated for. High risk locations like this should be avoided.
- Our IP67 can be used in wet, outdoor locations around swimming pools and spa tubs, but our products are not intended to be submerged in pools and fountains and do
  not carry UL676 certification to do so.
- Please refer to our RibbonLyte Proper Use Guide in our Application Guide for more information. Available for download at www.GENLEDBrands.com/Acolyte.
- · Compatible with a wide variety of control products including the entire line of Lutron dimming systems.
- For use with Acolyte drivers, 0-10V dimming modules and interface controllers (DMXINF models).
- Use with non-Acolyte supplied Triac, MLV or ELV drivers is not supported or warrantied.
- Due to the nature of the product, RibbonLyte cuttable lengths are generally longer or shorter than the customer requested length. Unless specified, RibbonLyte is factory cut at the shorter cuttable point.
- We reserve the right to make changes to product lineup, specifications, design and finishes at any time without notice.

Acolyte does not warrant or represent that the information is free from errors or omission. The information may change without notice and Acolyte is not in any way liable for the accuracy of any information printed and stored or in any way interpreted or used.